



TO OUR CUSTOMERS, TRADING PARTNERS AND FRIENDS,

For more than fifty years, Raritan has been meeting our customers needs for outstanding service and product reliability establishing ourselves as "the most dependable name on the water." Our customers continue to be our focus, and the primary source of the ideas for our new products and product enhancements.

The median length of service for Raritan employees is about twenty years, an unusual number in the fast changing world we live and work in. It is a measure of the dedication of the men and women who design, manufacture, distribute and support Raritan's products. Raritan, for example, was the first company to develop a flow through sewage treatment system suitable for small boats, well before there were any legal requirements. That product evolved into the ElectroScan which is the gold standard for small onboard treatment systems.

Our catalog represents a significant resource for both current and future users of our Marine Product line. Copies of the catalog are available on request from either our Millville, New Jersey or Fort Lauderdale, Florida Offices. It is also available in PDF format on the home page of our website http://www.raritaneng.com.

Over the more than fifty (50) years of Raritan's history, we have always emphasized the maintainability and repairability of our products. Our catalog includes:

- Detailed product descriptions including benefits to our end users
- Exploded parts views help in identifying products, and their component parts
- Product dimension section
- Product selection guide aids in identifying the best products for various applications
- Product selection guide for repair kits helps identify the correct kit for a given product
- The most commonly sold product numbers are listed for each product
- There is a section explaining the structure of Raritan's part numbers
- All sections are color coded and cross-referenced for ease of use

In the tradition of constantly improving our products and product offerings, we are pleased to introduce product enhancements and new products in this catalog:

- The Atlantes Freedom™ Vortex-Vac™ retains the substantial look and feel of our Atlantes toilets, while incorporating the flushing technology and performance of our newer heads at a lower cost
- Our exclusive distribution arrangement with TruDesign gives our customers access to the highest quality valves, thru-hull fittings and plumbing fittings; of particular interest are the electronic diverting valve (Electronic Aquavalve®) and a comprehensive ball valve range that includes electronic monitoring of the ball valve position
- · Raritan's new Saniflex Sanitation Hose is particularly remarkable for its odor free composition with the lowest permeation level of any rubber or PVC hose, and its extreme tight radius flexibility; we warrant it for five years for odor permeation

Best wishes for an enjoyable boating season,

Arthur J. "Bret" Bretnall, Jr. President

Table of Contents ...



MARINE TOILETS	PG. 5
SANITATION SYSTEM ACCESSORIES	PG. 11
WASTE TREATMENT SYSTEMS	PG. 14
ALARMS, MONITORS, STRAINERS AND BALL VALVES	PG. 19
NAVIGATIONAL AIDS	PG. 22
WATER HEATER	PG. 24
CLEANING AND MAINTENANCE	PG. 26
CLEANING AND MAINTENANCE ICE MAKER	PG. 26 PG. 27





All toilets are easy to clean and maintain. Certified Installers NOT REQUIRED.

They can be used with Electro Scan, Purasan or Lectra/San Type I MSD's or Managerm Type II.

Elegance Series - Quiet operation, low water consumption and small footprint is combined with an elegant looking bowl. Our Vortex-Vac flush technology eliminates remote mounted vacuum pump. Choice of three separate controls are available to meet customers preferences. Unique mounting system makes installation of this toilet simple and elegant.

Whisper Series - Whisper operation and quiet operation carry many different meanings. Raritan uses its years of experience to produce a series of toilets that not only function better but also sound better than any toilet on the market. We understand how important it is to be on board and flush without letting everybody else know you have just flushed the toilet. Each model can be ordered for remote pump intake of outside water or for connection to the onboard pressurized fresh water system with solenoid valve. Models include Atlantes Freedom with vortex vac, Marine Elegance and SeaEra.

Practical Series - For those preferring to use a hand operated toilet, Raritan offers several options. Raritan was the first to introduce a dual action pump in the marine industry. The PHII remains a standard for others to follow. Initially designed in bronze the pump later became the largest piece to be injection molded of Delrin® at the time. Models include our PHC and our PHII.

THINGS TO CONSIDER

Marine Sanitation Devices (MSDs) and Waste Treatment Systems - Any boat with an installed toilet must have either a Type I MSD which treats the waste and makes it safe for overboard discharge, a Type II MSD used for the same purpose as a Type I but treats to higher standard and is typically designed for vessels over 65' or a holding tank Type III MSD. All waste water inside the three mile limit requires treatment or holding of the waste. A complete list of Federal No Discharge Zones can be found on the EPA web site.

Power Consumption - When choosing a marine toilet, remember to look at overall power consumption. Many manufacturers make claims that their units draw very low amps. A low amp draw for a long period of time means overall consumption may be higher than a unit that draws more amps.

Water Use - Very low water use normally equates to poor performance when removing anything other than liquid from the bowl. The easier it is for people to use your marine toilet means the less trouble you will have with it.

	Amp Draw for 12 V in amp for Pump/ Solenoid	Average water usage per flush	Maximum height of intel pump (above waterline)	Dry bowl flushing option	Maximum discharge height	Marine size bowl available	Household size bowl available	Elongaled bowl svallable
AGINE	(00.08	21897 68	1670	YEE	10:01	IND	.VES	:X#8
PHEII	04/NA	2 qt	3 11	YES	3 11	YES	YES	NO
Section .	, m 100	to #	4.9	WES.	1:10	#3	YES	NO
PHC	- NA	2 qt	NA:	YES	15 ft	YES	YES	NO
Mark St.	144	916	NA.	YES	=+	YEL	725	> -
Elegance	06/.04	3.5 pint	4 ft	YES	10 ft	NO	YES	NO

Visit RARITANEng.com for more information.

[®] Delrin is a registered trademark of DuPont.



Vortex-Vac technology creates vacuum internally so no remot with Vortex-Vac

vacuum internally so no remote vacuum pump required.

The Atlantes Freedom toilet features:

- Powerful vacuum without remote pumps
- · Less water consumption with new fully programmable control
- Solid one piece porcelain bowl in traditional and elongated
- · Easily installs above or below waterline on any vessel
- Sturdy stainless steel handle has "fail-safe" operation
- Designed for commercial and recreational vessel applications
- Sea/Fresh model available, allows user to easily choose onboard or outside water
- 01 Models have a four function wall mounted switch including water saver, dry flush and normal flush
- 02 Models have momentary handle operation, no timer, offering flush and dry flush options
- 03 Models have flush handle with timed operation



MODELS

Pressurized fresh water

12 volt **AVHWF01203**

Regular bowl, white, flush handle with timed operation

24 volt **AVHAF01201**

Regular bowl, almond, Smart Toilet Control

Remote intake pump raw water

12 volt **AVLWR01202**

Elongated bowl, white, flush handle momentary

24 volt AVLAWR02403

Elongated bowl, almond, flush handle with timed operation

SeaFresh – raw water pump and pressurized fresh water

12 volt AVWS01201 regular bowl, white, Smart Toilet Control

See page 34 for complete ordering instructions, part numbers, and models available.

EXPLODED VIEWS, PARTS AND OTHER OPTIONS ON PAGES 34-39

Marine Toilet

Elegance Series

MARINE **Elegance**™

The first toilet in its class to offer:

- Quiet operation
- Unmatched rinsing capabilities
- Low water consumption
- Built in shredder reduces clogs
- Can pump 10 ft vertically, or 100 ft horizontally

Our full size vitreous china bowl offers:

- One piece construction
- Full size toilet seat
- Compact installation
- Unique mounting system, simple installation, easy cleaning
- · Reduced weight while adding additional support where needed

The Raritan Smart Toilet Control offers:

- Fully programmable, easy to use control
- Attractive wall mount design
- Flush using no water, little water, or timed flush
- Optional lock out feature when tank is full

Marine Elegance bowls are available in four models: standard angled, standard straight, tall angled and tall straight. Each model is available in Bone or White.



TALL

MODELS

Pressurized fresh water

12 volt **220HF012**

24 volt **220HF024**

12 volt **220HR012**

SeaFresh – raw water pump and pressurized fresh water

12 volt **220HS012**

24 volt 220HS024

Remote intake pump raw water

24 volt **220HR024**

STANDARD

See page 32 for complete ordering instructions, part numbers, and models available.

EXPLODED VIEWS, PARTS AND OTHER OPTIONS ON PAGES 32-33





Elegance Series

MARINE **Elegance**™



Now available with new Sea Fresh flushing option!

Easily switch between fresh or raw water allowing conservation of onboard water while providing the benefit of freshwater flushing before leaving

(patented)

the boat to reduce odors.





Smart Toilet Control

Offers 4 flushing methods:
Empty Only
Water Only
Normal Flush
Water Saver Flush

Fully programmable with a Holding Tank lock-out feature



Multi-Function Switch

Momentary operation of the toilet where user can choose water only, empty only or both at the same time depending on where the switch is pressed

Push Button Control

Momentary operation of both intake and discharge



EXPLODED VIEWS, PARTS AND OTHER OPTIONS ON PAGES 32-33

Marine Toilets 🔑 🤣

Whisper Series*

SeaEra ™

- Powerful flushing action with advanced design features
- An excellent replacement for less durable, non-Raritan units
- Low water usage as little as 1 quart (1 litre)
- Bowl can be rotated 90 degrees for mounting in confined spaces
- Full size joker valve reduces clogs
- Stainless steel macerating blade
- Household or marine size bowls available
- Self-priming inlet pump can run dry
- Separation of intake and discharge means dirty water cannot enter bowl if seal fails
- Two year warranty
- Both 90 degree and straight discharge included



Pressurized fresh water

12 volt **160MF012** with marine size bowl 24 volt **160HF024** with household size bowl

Remote intake pump raw water

12 volt **160MR012** with marine size bowl 24 volt **160HR024** with household size bowl

Integral intake pump

12 volt **160HI012** with household size bowl 24 volt **160MI024** with marine size bowl

Conversion Kit

- An economical way to replace your electric or manual toilet
- Save the toilet bowl and seat just replace the lower base
- Three basic models (all include heavy duty push button)
- Pressurized freshwater includes solenoid valve and vacuum breaker
- Seawater with integral pump includes strainer
- Seawater with remote intake pump includes strainer
- Intake pumps can be run dry without damage
- Two year warranty
- Both 90 degree and straight discharge included

MODELS

Pressurized fresh water

12 volt **160LF012**

24 volt 160LF024

Remote intake pump raw water

12 volt **160LR012**

24 volt **160LR024**

Integral intake pump

12 volt **160LI012**

24 volt **160LI024**

All units come with straight and 90 degree fittings.



EXPLODED VIEWS, PARTS AND OTHER OPTIONS ON PAGE 46-47

^{*} Integral Pump Models are not Whisper Series.





Practical Series

PHII and PHEII

The most recognized and reliable manual toilets in the world. This manual design PHII is also available as our PHEII electric model.

- Electric model can be switched to manual operation within minutes
- Available for 12 or 24V DC operation
- Lever handle pumping more efficient, simpler and cleaner than competing vertical piston pumps
- Powerful flushing action 66% larger diameter housing and piston clears bowl in less strokes
- Pump construction engineered polymer offers superior strength and durability over PVC
- Full size joker valve reduces clogs and increases pump performance
- Conserves water simple ¼ turn valve allows boaters to easily utilize dry pump option



Practical Series

PHC

A more affordable and compact version of the PHII. Designed for sailboats and mid-sized powerboats without sacrificing durability. NEW retractable handle allows installation in smaller areas.

- Lever handle pumping more efficient, simpler and cleaner than competing vertical piston pumps
- Powerful flushing action 66% larger diameter housing and piston clears bowl in less strokes
- Pump construction engineered polymer offers superior strength and durability over PVC
- Full size joker valve reduces clogs and increases pump performance
- Conserves water simple ¼ turn valve allows boaters to easily utilize dry pump option

MODEL PHC PHHBC

DESCRIPTION

PHII Pump, Compact II Base, marine size bowl PHII Pump, Compact II Base, household size bowl

Toilet Water Kit

The Toilet Water Kit introduces a small amount of R.C. into incoming flush water and deodorizes the water as it comes into the toilet bowl. Eliminates the odors associated with using raw water to flush.

- · Toilet bowl deodorant
- Emulsifies materials that cause odors
- Lubricates the internal components of the toilet
- Fits toilets with 3/4" inlet lines

PART # **TWK**

DESCRIPTION

Toilet Water Kit







Raritime

- Sealed solid state timer and solenoid converts momentary push button to timed operation
- Adjustable from 1 15 seconds for electric toilets, horns and other timed applications
- RTC rated for 80 amps@ 12Vdc 50 amps all other
- RTCM rated for 1 amps all voltages

PART#

DESCRIPTION

RTC*

Raritime (*specify 12, 24 or 32V)

RTCM

Raritime module only (*specify 12, 24 or 32V)

Continuous Duty Solenoid

- Use with Push Button Switch to take high current load off switch
- · Reduces need for long runs of heavy wire
- Rated at 80 amps@12Vdc 50 amps all other

PART#

DESCRIPTION

CDS* Continuous Duty Solenoid (*specify 12,24 or 32V)

Push Button Switch

- · Single pole momentary push button switch
- Rated at 15 amp 12V with resistive load

PART#

DESCRIPTION

PBS Push Button Switch

Heavy Duty Push Button Switch

- Single pole momentary push button switch with protective rubber cover
- Rated at 35 amp 12V with resistive load

PART# 164000 **DESCRIPTION**

Heavy Duty Push Button Switch





Sanitation System Accessories





The most flexible marine grade hose on the market. Odor Free and the lowest permeation level of any rubber or PVC hose.

- Flexible radius for tight bending and easy installation
- Reinforced double steel wire Helix with high strength synthetic textile yarn
- Cover is abrasion, ozone, seawater resistant rubber
- Smooth inside wall surface allows for a greater fit and seal during installation
- 5 year warranty against odor permeation

PART#

SFH

DESCRIPTION

Saniflex Hose (sold by the foot)

Raritan Check

- Stops unwanted back flow of water
- Helps to maintain pump prime
- Installs in a 3/4" I.D. plumbing hose line
- Not for pressurized lines

PART# RCV

DESCRIPTION

Raritan Check Valve



Vented loops are commonly used for inlet and discharge pipes on toilet installations below the water line. Our aquavent is moulded in a glass reinforced nylon composite, with a silicon bleed valve. The bleed valve allows air into the system to stop siphoning yet seals effectively when water or fluid pass through.

The advantage with our vented loops over others is that the internal diameter is the same throughout the bend - meaning there is no restriction.

PART# TD90321 TD90323 TD90319 **DESCRIPTION**

1" (25mm) in white 1 1/2" (38mm) in white 34" (19mm) in white

ented Loop with Solenoid

When connected to an electric toilet intake, the Vented Loop with Solenoid seals upon energizing, allowing full fluid flow. When not energized, the siphon is broken as per the manual system (although quicker).

Power Consumption (upon energizing) – 400mA @12vDC

Vented Loop with Solenoid is only available in 34". Standard Vented Loops are also available in ¾", 1", 1 ½"

PART# TD90462 **DESCRIPTION** 3/4" (19mm) in white











Manual Aquavalve


The Tru-Design Aquavalve® is moulded from a glass reinforced nylon composite. High strength, high-modulus glass fibers impregnated into the nylon provides dramatic strength, stiffness, toughness, and dimensional stability.

- Clear indication of which port is in the closed position
- Versatile many plumbing options
- Easy mounting screws directly to bulkhead or floor
- User serviceable full service and parts backup
- Lockable feature no ability for accidental discharge
- Each valve supplied with spanner wrench

PART # TD90314 TD90314W

DESCRIPTION

Y-valve no tail pieces Y-valve 3 straight tail pieces included



Electronic Aquavalve

The Tru-Design Electronic Aquavalve® with "Push Button" diversion can remotely control the flow of water or effluent discharge in your holding tank, overboard or to shore side facilities. Automatically rotates on power up to lubricate moving parts and seals reducing maintenance costs.

- Meets all maritime certification requirements
- Corrosion resistant
- User servicable
- · Light weight
- Manual override protection
- LED denotes holding tank or overboard position which valve port is closed
- Error diagnostics indicator
- OEM compatible for seamless integration
- Control panel offers holding tank lock to prevent accidental discharge

DESCRIPTION

12V Y-valve 24V Y-valve



PART#

Y-Valve Tail Pieces

Our new compact Y-valve designs are the easiest to install on the market. Each Y valve comes standard with 3 straight fittings.

For the ultimate in flexibility choose from our wide range of outlet sizes in 90, and 120 degree fittings with seals.



DESCRIPTION

1 ½" (38mm) straight 1 ½" (38mm) 120 degree 1 ½" (38mm) 90 degree



Raritan was the first company to develop a flow through system to treat sewage even prior to any legal requirements!

A flow through system is a tank directly connected to the toilet that treats waste each time the toilet is flushed. The advantage of Raritan flow through systems is that you are never holding raw sewage and only a limited amount of treated sewage is discharged each time. Large discharges of raw sewage, which includes full holding tanks containing chemicals used to control odor, can be dangerous to the environment. Raritan's first flow through system was simply a bottle of household bleach that was injected into the treatment tank each time the toilet was flushed killing all fecal coliform.

Raritan far exceeds the Federal standard for waste discharge to help preserve our waters. New advancements in flow through systems work differently but both Type I devices produced by Raritan far exceed the federal standard for discharge which is currently set at fecal coliform levels of less than 1000 per 100ml. Swimming beaches close when coliform levels exceed 200 per 100ml and shellfish beds close when coliform levels exceed 14 per 100 ml.





Both the Purasan and Electroscan discharge at levels lower than 10 per 100ml!

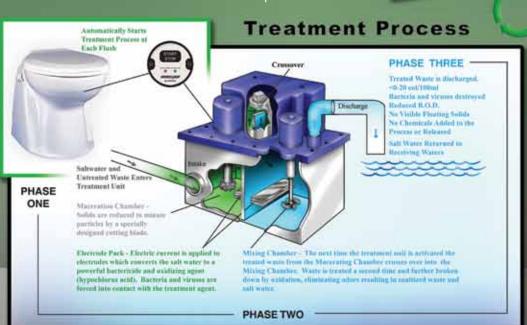


electiro/

electro (scan

<u>electro (scan</u>

- The most popular USCG certified Type I MSD
- Power requirements have been reduced by 36 % each cycle uses only
 1.2 amp hours of power
- Generates its own natural disinfectant from salt water
- Coated electrodes use salt water to kill bacteria and viruses without using harmful chemicals
- Records each treatment cycle and stores key information in non-volatile memory that can be summarized on the LCD display or downloaded to a PC
- Single button operation is possible
- Can be used with both manual and electric toilets
- Requires sea water salinity or salt feed tank
- Available in 12, 24 or 32V DC
- Sensor for manual toilet available for auto start part# 31-605



MODEL

EST12 ESTDC 31-3002

32-3003

32-700RFK

DESCRIPTION

Electro Scan, Type I MSD, 12V Electro Scan Dual Control

Four Gallon Salt Feed Unit Complete
Four Gallon Salt Feed Tank w/pump, 12V

Upgrade from Lectra/San to Electro Scan 12V

EXPLODED VIEWS, PARTS AND OTHER OPTIONS ON PAGES 54-55

Waste Treatment Systems



Purasan™

Originally designed for freshwater applications, the Purasan can be used in both fresh and salt water. Our USCG Type I certified marine sanitation device protects our waterways by neutralizing harmful waste.

- Treats each flush as waste is generated
- Lower power consumption than Electroscan
- Single button operation is available
- Easy to change tablet cartridge, neutralizes bacteria
- A single tablet cartridge lasts for up to 500 treatment cycles
- Can be used with both manual and electric toilets
- Can be used with 2 marine toilets in most applications
- Available in 12V, 24V and 32V DC



EXPLODED VIEWS, PARTS AND OTHER OPTIONS ON PAGES 58-59





Hold n' Treat System

- A complete onboard waste management system
- Utilizes our best Type I & Type III MSD
- Satisfies legal requirements in all U.S. waters
- Complete "drop in place" system
- Ultimate flexibility with deck pump-out or treated sewage
- Operates with fresh, brackish and salt water
- Salt feed system required with Electroscan model when not using salt water to flush
- For use on inspected and uninspected vessels
- Available in 12 and 24 VDC Model
- Hold N'Treat Controls are available separately to add to an existing holding tank and/or Type I MSD for ultimate flexibility
- Improved pressure sensor for determining tank level

MODEL 21SR1512 21SRP1512

DESCRIPTION

Hold N'Treat system complete with Electroscan Hold N'Treat system complete with Purasan 12V

Available separately to add to an existing holding tank and/or Type I MSD for ultimate flexibility.



MODEL

DESCRIPTION

21B12

Hold N'Treat control 12V

21B1201

Hold N'Treat control w/ macerator pump 12V

Custom Holdin

- The finest quality holding tanks
- Over 300 tanks to choose from, simply add the fittings you want, where you want them
- Our tanks are made of cross-linked polyethylene with 3/8" walls for increased protection from odor permeation
- Call Raritan Technical Service in NJ for assistance with your tank

See our complete catalog on tanks at RaritanEng.com

EXPLODED VIEWS, PARTS AND OTHER OPTIONS ON PAGES 56-57







THE DESIGNATION OF







ManaGerm

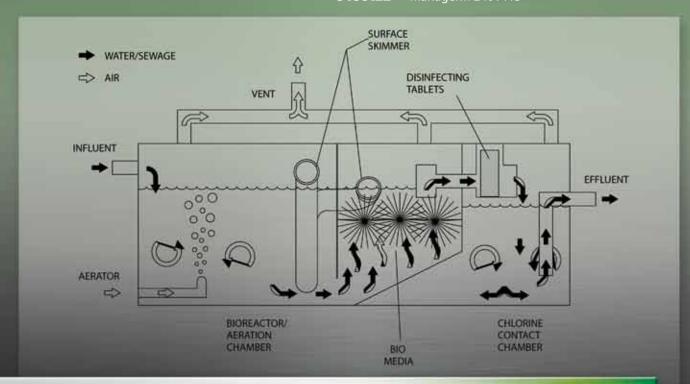
Complete onboard biological waste treatment system for up to 12 persons per day. Treats sewage biologically using air, water, and natural occurring bacteria.



- USCG Certified Type II Marine Sanitation Device
- · Tank made of lightweight corrosion resistant polyethylene
- Easy installation simple maintenance
- No moving parts in contact with sewage
- Quiet, durable 120V AC aeration pump included
- Uses very little electricity
- Operates with fresh, brackish and salt water
- For use on inspected and uninspected vessels
- Includes Bio-Starter, 10 lbs of tablets and five fittings
- Available with pump up kit for below water line installation
- Available for installation outside USA with non-hazardous (for shipping) P70 tablets, also 220v units

MODEL DESCRIPTION
 6400121 Managerm 120V AC
 Approximate Shipping weight: 172lbs (45 kg)

 6400121B Managerm for below water line Installation
 6400122 Managerm 240V AC



EXPLODED VIEWS, PARTS AND OTHER OPTIONS ON PAGES 52-53



In-line Strainer

An inexpensive way to protect your equipment from debris, and toilet odors caused by marine life.

- Easy to install and maintain
- Convenient 1/2" female NPT connections
- 20 mesh plastic removable filter for easy cleaning
- · Reduces toilet odors and maintenance

PART#	DESCRIPTON
163000	In-Line Strainer
163010	Strainer Filter
163020	Strainer Gasket



Raw Water Strainer

This is an inexpensive way to protect your engine, generators, AC units, and other components that require outside water. Each unit is individually pressure tested and designed with High Impact clear housing and lid.

- Easy to install and maintain
- Clear housing lets you see debris without opening strainer
- 16 mesh removable high capacity filter

PART#	DESCRIPTION
RWS	Raw Water Strainer
RWS5B	Basket
RWS5	O-Ring



Reverse Polarity Alarm

- Audible warning if neutral wire of incoming 120V AC shore power line is "HOT"
- Essential aid for traveling boaters when connecting to unfamiliar dock side power
- Enclosed in a corrosion resistant housing
- Meets ABYC E11 requirements

PART# RPA

DESCRIPTION

Reverse Polarity Alarm



Alarms, Monitors and Straffers

The body of the Ball Valve is manufactured in glass reinforced nylon composite with high impact and tensile strength resulting in a light weight unit, free from corrosion and electrolysis issues. The ball and sealing rings utilize a PTFE polymer to ensure smooth action for many years.

- Large handle for easy operation
- Lockable
- Brightly colored handle allows easy viewing of position
- Valve position marked for easy identification

PART# TD90648 TD90651 TD90657

DESCRIPTION

34" NPS Ball Valve 1 ½" NPS Ball Valve

1 ½" NPS Ball Valve with Position Monitoring



TM-4000 Four Channel Tank Monitor/Controller

Our four channel tank monitor provides an intelligent networked solution for the monitoring of up to four tanks. The system consists of the TM-4000 display controller and up to four HT-100 tank controllers and any number of RM-400 repeater displays. The system communicates via a 2-wire network cable with a maximum cable length of 1000 meters. Note: Two different display options are available.

FEATURES INCLUDE:

- Full control from one central location on your boat
- Displays bar graph or Lts/Gals and percentage
- Visual indication of tank level, seacock position & pump status
- Turn holding tank macerator pump on manually & off manually or automatically
- Turn water maker on/off manually or automatically
- All tank names are user programmable e.g. (Grey Tank) (Black Tank) (Fresh Tank) (Fuel Tank) (Day Fuel Tank)
- Backlight



HT-100 Tank Controller

FEATURES INCLUDE:

- Manages the tank high output and provides an input for the fluid level sensor
- Teach-in for level sensor with four point interpolation for irregular shaped tanks
- Tank high level output which can be connected to the toilet controller which disables the toilet when the holding tank is full







Tank Monitor

The finest holding tank monitor. Available with easy-to-read tank level indicators. Monitors up to four tanks from one convenient location.

EASE OF INSTALLATION:

- All parts are mounted outside of the tanks eliminates need for special tank fittings
- No internal probes or floats
- Flush-mounted indicator panel has a smooth surface (no protruding switches or gauge)

EASE OF USE:

- Reliable electronic design perfected for the marine environment
- Can be used with any polyethylene or fiberglass tank for fresh or waste water
- Easy to use
- No maintenance required
- Gold-plated connectors ensure consistent and trouble-free performance
- Low power consumption
- Available for 12, 24 or 32V DC installations

Width: 4 1/2"(11.4cm) Height: 2 1/4" (5.7cm)

PART #

DESCRIPTION

15100* 15101 Tank Monitor (*12, 24 or 32 V) Tank Sensor Module Kit

Note: NOT for use with metal tanks or fuel tanks.

Tank Monitor comes with face plate and material to monitor two tanks. Purchase a Tank Sensor Kit for each additional tank up to four tanks. Approximate Shipping Weight: 1 lbs (.45 kg)





Rudder Master

Make life easier with our economical steering aid and rudder positioning device. Each unit comes with all necessary components needed, along with calibration box and sending unit.

- Constant monitoring of rudder angle from 0 to 45 degrees
- Repeater units are available for multiple station readouts
- Protects your boat at docking and close maneuvering

MK2 and MK3 Models

• Spray proof (IP64)







MK5 and MK6 Models

• Easy to read panoramic meter



NOTE WHEN ORDERING:

We ship units with 30 ft. (9.1m) of wire. Any model can be ordered with longer wire, just ask. MK2 and MK3 units are the only units designed as true spray proof (IP64) meters. You will need to place meters away from wash down areas and protect against the elements.





Rudder Master Parts List

PART#	DESCRIPTION
MK2*	Round 2" Meter
MK3B*	Round 3 3/8" Meter
MK5	Panoramic 4 1/2" Flush Mount Meter
MK6	Panoramic 3 1/2" Flush Mount Meter
MK2R*	Repeater Unit with MK2 Meter
MK5R	Repeater Unit with MK5 Meter
MK6R	Repeater Unit with MK6 Meter

Any model can be special ordered with longer wire by adding length in feet to (suffix) part #. Example: MK5-60

* Specify Voltage

Approximate Shipping Weight: 3 lbs (1.4 kg)

Rudder Master Repair Parts

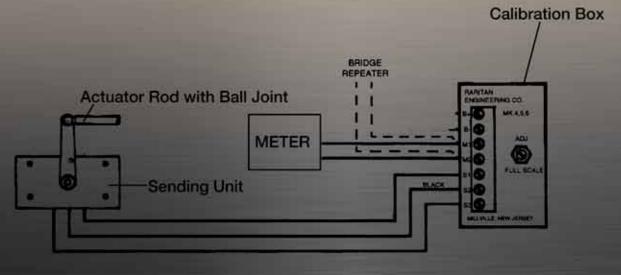
MK2M12 METER: 2 IN. CHROME, 12 V **MK2MB12** METER: 2 IN. BLACK, 12V **MK2R12** MK2 REPEATER UNIT MK2RB12 MK2B REPEATER UNIT MK5R MK5 REPEATER UNIT MK6M METER: 3 1/2 IN. PANEL MK6R MK6 REPEATER UNIT MKCB **CALIBRATION BOX MKCBP CALIBRATION POTENTIOMETER** MKDRW

MKDRW ACTUATOR ROD ASSEMBLY W/BALL JOINTS

MKSII SENDER ASSEMBLY

MKSII50 SENDER ASSEMBLY W/50 FT. OF WIRE

MKSP SENDER POTENTIOMETER

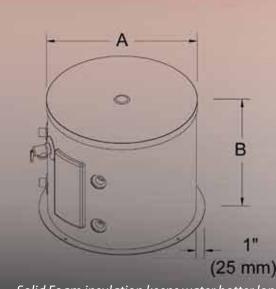


1700 Series Water Heater

World-renowned water heater specially designed for the marine environment. Provides the comfort and convenience of reliable hot water.

- Solid foam insulation means the water stays hot longer than with traditional fiberglass insulation
- Proven long-life design
- Withstands the rigors of the marine environment
- Glass-lined tank is more durable than stainless steel
- Attractive polymer jacket resists corrosion from dampness
- Ignition-protected, adjustable thermostat
- Environmentally friendly CFC-free foam insulation
- Replaceable magnesium anode to protect tank and neutralize acids in the water
- The tank is covered by a five-year Limited Warranty, the entire heater is covered by a two-year Limited Warranty
- Each unit is assembled by hand, individually tested
- Available in 6, 12 and 20 gallon models with or without engine heat exchangers

• Available for 120V AC or 240V AC



Solid Foam insulation keeps water hotter longer and Steel Glass lined tanks have a longer life span than most traditional tanks.





Hot Water Heater Ordering Instructions

To find the correct part number for your application, please read the following instructions:

COLUMN 1

enter(17) = water heater

COLUMN 2

enter (06) = 6 gallon

enter (12) = 12 gallon

enter (20) = 20 gallon

COLUMN 3

enter (0) = without a heat exchanger Without a heat exchanger you will rely soley on the electricity for heat.

enter (1) = with heat exchanger

This option allows you to use the hot water generated from the engines to heat the water.

COLUMN 4

enter (1) = 120 volt AC

enter (2) = 220 volt AC

COLUMN 5

enter (01) = GAZ heat exchanger fittings

enter (02) = METRIC heat exchanger fittings

enter (03) = 4500 watt heating element for use with 240 VAC only

We want to make sure you get the most convenience for your money. Please feel free to contact us with questions, or to review additional features available for your custom application.

1	17 Water Heater	06 six gallon	0 without heat exchanger	1 120V AC	01 GAZ heat exchanger fittings
ı					02 METRIC heat exchanger fittings
ı		20 twenty gallon			03 4500 W heating element 240VAC only

PAKI#	DESCRIPTION
1790010	12/20 Gallon Magnesium Anode
1790610	6 Gallon Magnesium Anode
WH16	Water Heater Thermostat Assembly
WH1A	Bolt-on 1250W/115 VAC Heating Element w/Gasket
WH1A-S	Screw-in 1250W/115 VAC Heating Element w/Gasket
WH1B	Bolt-on 1250W/240 VAC Heating Element w/Gasket
WH1B-S	Screw-in 1250W/240 VAC Heating Element w/Gasket
WH1D-S	Screw-in 4500W/240 VAC Heating Flement w/Gasket

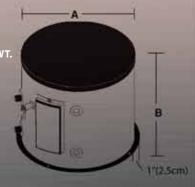
SIZE CAPACITY A B SH	HPPING W
6 gal. w/o HE 6 gallon 14 1/2" (36.9 cm) 16 1/4" (41.9 cm) 35	lbs/16kg
6 gal. w/HE 5.7 gallon 14 1/2" (36.9 cm) 16 1/4" (41.9 cm) 41	lbs/19kg
12 gal. w/o HE 11 gallon 18 3/42" (47.6 cm) 16 1/4" (41.9 cm) 51	lbs/23kg
12 gal. w/HE 10 gallon 18 3/42" (47.6 cm) 16 1/4" (41.9 cm) 58	lbs/26kg
20 gal. w/o HE 18 gallon 18 3/42" (47.6 cm) 24 1/4" (60.6 cm) 65	lbs/30kg
20 gal. w/HE 17.5 gallon 18 3/42" (47.6 cm) 24 1/4" (60.6 cm) 71	lbs/32kg

HE = Heat Exchanger

WH3

Other part numbers available. For other options contact Raritan.

Pressure Relief Valve 75PSI



Cleaning and Maintenance





Raritan Organics

All natural products to help preserve and protect the marine environment

K.O. KILLS ODORS!

K.O. is a holding tank treatment specially formulated for today's marine market. Unlike chemical products, K.O.'s bioactive formula breaks down and neutralizes odor-causing waste materials instantly. Eliminates holding tank odors at their source. K.O. works when nothing else will!

- Odor-killing bacteria digests liquids, solid waste and paper
- Does not require adding "tissue digesters" or other "boosters" to be effective
- A small amount of K.O. can easily keep a boat odor-free between pump outs
- A safe, non-chemical and non-polluting product

PART #
1PK022
1PK0GAL

DESCRIPTION

K.O. Kills Odors! Bioactive treatment 22 oz. (.65 liters) K.O. Kills Odors! Bioactive treatment 1 gal. (3.79 liters)

C.P. CLEANS POTTIES!

C.P. eliminates the worst raw odors from the intake line without brushing. The only toilet bowl cleaner Raritan recommends for Raritan toilets. C.P. is the only bowl cleaner that can be combined with K.O.

- · The first bowl cleaner to combine a specialized strain of bacteria with 100% biodegradable cleaning agents
- · Specially designed to make the bowl shine like never before and keep the entire system odor-free
- Leaves toilet bowls, drains and sumps sparkling clean
- A safe, non-chemical, non-polluting product destroys odors on contact
- Can also be used to clean sinks, showers and basins

PART#

DESCRIPTION

IPCP??

C.P. Cleans Potties! Bioenzymatic 22oz. (.65 liters)



Raritan Non-Organics

R.C. RARITAN CONCENTRATE!

R.C. is a toilet deodorant and lubricant for the internal components of the toilet. R.C. is a non-organic product.

- Toilet bowl deodorant
- Emulsifies materials that cause odors
- · Lubricates the internal components of the toilet
- Recommended for Atlantes ADS and Crown Head deodorant bottle
- Not for use in combination with K.O.

PART # CON22

DESCRIPTION

Raritan Concentrate 22 oz. (.65 liters)

C.H. CLEANS HOSES!

C.H. is specifically designed to remove uric scale from black water system from the toilet to the tank without having to remove hoses!

- Eliminates clogs which can cause poor flushing performance
- · Non-toxic, biodegradable and safe to use with all materials commonly found in black water systems
- Safe and effective replacement to the muriatic acid treatments recommended in Lectra/San and Electroscan waste treatment systems

PART #
1PCHGAL

DESCRIPTION

Cleans hoses and MSDs











A dependable, environmentally friendly, fully automatic ice making machine designed specifically for marine applications.

- · Wrap around evaporator coil ensures an evenly cooled interior
- Produces up to 22 pounds of crescent-shaped ice a day
- Removable ice bucket stores 11 pounds of ice
- Ice production stops automatically when ice bucket is full
- No drain required
- Magnetically sealed door has sturdy stainless steel hinges and locking latch
- Unique door lock holds the door closed in rough seas or opens when unit is shut down to allow proper ventilation
- Non-corrosive materials, fittings and fasteners
- Door can be hinged for right-hand or left-hand opening
- Each unit is assembled by hand, individually tested and backed by Raritan's one-year Limited Warranty and legendary technical support team
- Two sizes and several door color combinations that complement any boat interior
- Available for 120V AC, 60 HZ and 240V AC, 50 HZ



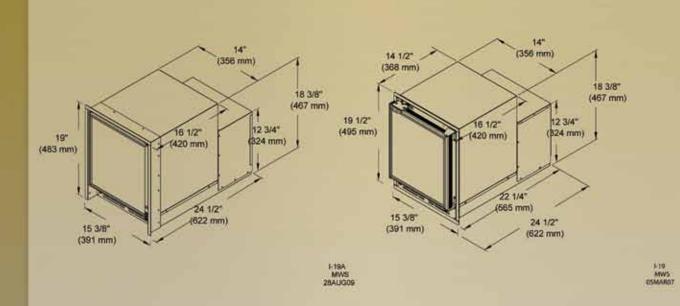


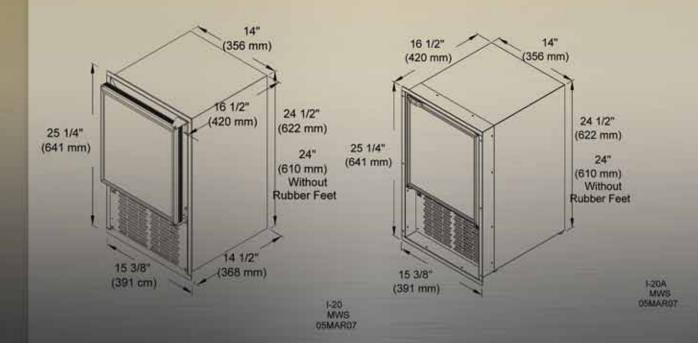
EXPLODED VIEWS, PARTS AND OTHER OPTIONS ON PAGES 28-31





icer-ette Exploded View









Icer-ette Ordering Instructions

To find the correct part number for your application, please read the following instructions:

COLUMN 1

enter (84) = Model 84 short version enter (85) = Model 85 tall version *check current dimensions to order the correct size and model number

COLUMN 2

enter (B) = built in has flange enter (BH) = flange with holes enter (E) = flush mount flange enter (EH) = flush mount flange with holes enter (F) = free standing without flange

COLUMN 3

enter (5) = stainless steel

COLUMN 4

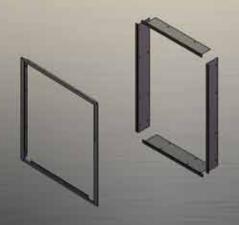
enter (16) = white vinyl door enter (17) = black vinyl door enter (18) = neutral vinyl door enter (19) = antique white vinyl door

COLUMN 5

enter (1) = 120 volts AC enter (2) = 240 volts AC

We want to make sure you get the most convenience for your money. Please feel free to contact us with questions, or to review additional features available for your custom application.

84 Icer-ette short B Flange	Cabinet type	Door Type	
85 Icer-ette tall BH Flange with holes E Flush Mount Flange with holes F Free-standing -no flange	5 Stainless steel	15 Stainless steel 16 White 17 Black 18 Neutral 19 Antique white	1 120V AC 2 240V AC





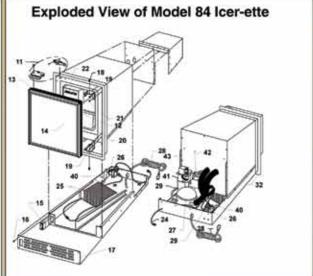
Icer-ette Parts List

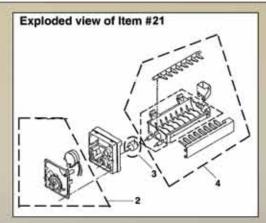
ITEM#	DESCRIPTION	PART#	MODEL 84	84 240V	MODEL 85	85 240V
1	Wiring Harness (not shown)		144	144220	144	144220
2	Module Assembly		I34M-1	I34M220	I34M-1	I34M220
3	Thermostat		134T	I34T	I34T	I34T
4	Icemaker Mold with Heating Element		I34MH	I34MH220	I34MH	I34MH220
11	Black Handle Latch Assembly		IM135	IM135	IM135	IM135
12	Door Gasket		IM89	IM89	IM89	IM89
13	Black Nylon Snap Bushing		I2101	I2101	I2101	I2101
14	Stainless Steel Door Assembly		IM215W	IM215W	IM215W	IM215W
	White Laminate Door Assembly		IM216W	IM216W	IM216W	IM216W
	Black Laminate Door Assembly		IM217W	IM217W	IM217W	IM217W
	Neutral White Laminate Door Assembly		IM218W	IM218W	IM218W	IM218W
15	On-Off Rocker Switch		I37S	I37S	I37S	I37S
16	8-32 x 1/2 Phil Pan Head Stainless Steel Screw		l73	I73	I73	l73
17	Grille		IM9S01	IM9S01	IM901	IM901
18	Door Hinge Top Screw, 1/4-28 x 1/2 Hex Head		F181	F181	F181	F181
	Door Hinge Bottom Screw, 1/4-28 x 5/8 Hex He	ead	CH51	CH51	CH51	CH51
19	Hinge Set, Top & Bottom		IM13W	IM13W	IM13W	IM13W
20	Ice Bucket		190	190	190	190
21	Ice Maker		134W	I34W220	134W	134W220
22	Ice Maker Front Cover		134A	134A	134A	I34A
23	Compressor Relay w/Overload Protector		l1806-1	I1806-2	I1806-1	I1806-2
24	Water Line Tubing Assembly		I93SW	193SW	193W	193W
26	Water Solenoid Valve		134B	I34B220	134B	I34B220
27	Compressor w/Hardware and Drier (includes #-	40)	I1800A-1W	I1800A-2W	I1800A-1W	I1800A-2W
28	Power Cord		l41	I41220	I41	l41220
29	Service Valve w/Tube		l101	I101	I101	I101
32	Flange		IM99S	IM99S	IM99	IM99
	Flange w/Holes		IM99SH	IM99SH	IM99H	IM99H
40	Drier		I30A01	I30A01	I30A01	I30A01
41	Motor and/or Blower Assembly		128	128220	125	125220
42	Cold Control		133A	I33A	I33A	I33A
43	Relay		152	152220	152	152220



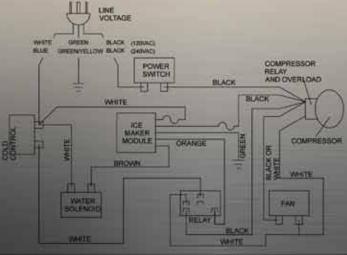
icer-ette Exploded View

Exploded View of Model 85 Icer-ette 20 12 15 23 24 41



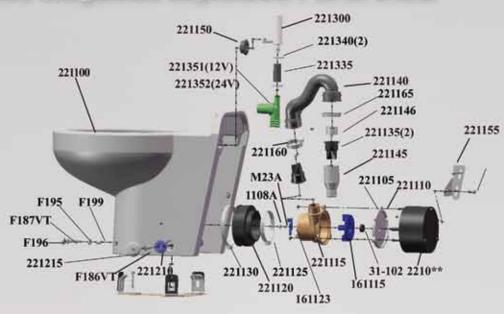


Wiring Diagram Raritan Icer-ette Series 84 and 85





Marine Elegance Exploded Parts View



Marine Elegance Ordering Instructions

To find out the correct part number for your application, please read following instructions:

COLUMN 1

Insert (2) = Marine Elegance models

COLUMN 2

Insert (2) = standard height bowl Insert (3) = tall height bowl

COLUMN 3

Insert (0) = angled back Insert (1) = straight back

COLUMN 4

Insert (A) = bone, white is standard

COLUMN 5

Insert (H) = standard household

COLUMN 6

Insert (F) = fresh water solenoid

This allow user to flush using
pressurized fresh water on board.

Insert (R)= remote sea water pump
This allows user to use raw water
by installing pump remotely.

Insert (S)= sea/fresh option

Insert (S)= sea/fresh option

This allows user to switch between fresh pressurized water and sea/raw water.

COLUMN 7

Insert (012) = 12V DC Insert (024) = 24V DC Insert (012T) = 120v/240V AC

COLUMN 8

Insert (blank) = fully programmable smart switch control Insert (01) = momentary multifunction control Insert (02) = heavy duty push button

MARINE ELEGANCE	BOWL HEIGHT	BOWL TYPE	COLOR	BOWL SIZE	WATER SOURCE	VOLTAGE	CONTROL
[2]	2STANDARD	OANGLED	WHITE (STD)	HHOUSEHOLD	FRESH WATER	012 12 V	SMART SWITCH (STD)
	3TALL	1STRAIGHT	ABONE		R REMOTE INTAKE PUMP	[024]24 V	01 MULTIFUNCTION
					SSEAFRESH	012T 120/240 V	02 HEAVY DUTY PUSH BUTTON



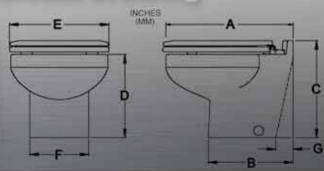


Marine Elegance Parts List

PART#	DESCRIPTION	PART#	DESCRIPTION
221100	Toilet Bowl, Standard, Angled, White (1)	F321	Fender Washer (Not Shown)
221100A	Toilet Bowl, Bone (1)	F186VT	Bowl Mounting Screw (2)
2210012	Discharge Pump Assembly (1)	F187VT	Bowl Mounting Screw (1)
221012	MOTOR: 12V DC (1)	F188	Well Nut (2)
221024	MOTOR: 24V DC (1)	F189	Deck Mounting (3)
221105	O-RING (1)	F193VT	Pump Mounting (1)
221110	Discharge Pump Seal Plate (1)	F195	Front Mounting Washer (1)
221115	Discharge Pump Macerator Housing (1)	F196	Front Mounting Snap Cap (1)
221120	Bowl Throat Adapter (1)	M23A	Lockwasher
221125	Bowl Throat Adapter Clamp- Small (1)	F199	Bushing
221130	Bowl Throat Adapter Clamp - Large (1)		, i
221135	JOKER VALVE (Custom) (2)	REMOTE INTAKE	PUMP See page 48
221140	Discharge Hose (Custom) (1)	Optional:	
221145	Discharge Adapter Fitting (1)	190601	Fresh Water Strainer
221146	Joker Valve Insert	163000	Raw Water Strainer
221150	Uni Seal 1/2" (1)	103000	naw water strainer
221155	Discharge Pump Mounting Bracket (1)	NOT SHOWN:	Note: add suffix "A" for Bone
221156	Discharge Mtg Bracket Straight Back Model	221101	Toilet Bowl, Standard, Straight White
221160	Discharge Hose Clamp - Small (1)	231101	Toilet Bowl, Tall Straight White
221165	Discharge Hose Clamp - Large (1)	231100	Toilet Bowl, Tall Angled White
221170	Discharge Hose Strap (Not Shown)	1245	Seat and Cover, White
221175	L Bolts (2) (Not Shown)	1245A	Seat and Cover, Bone
221210	Bowl Mounting Bushing (2)	214**	Relay
221215	Bowl Mounting Bushing Cap (2)		
221300	Vacuum Breaker Assembly 1	Control Parts (N	ot Shown):
221325	Vacuum Breaker Seal Washer (1)	SSFC02	Smart Control Box
221330	Vacuum Breaker O-Ring (#16) (1)	SSFC03	Smart Wall Panel
221351	Water Solenoid Valve (12V)(1)	SSFC04	Cable
221352	Water Solenoid Valve (24V)(1)	31-618	Cable
221356	Water Line Adapter	For Momentary	Multifunction Control after 02/10
221357	Water Line Adapter	221549	Momentary Multifunction Control Box
221335	1/2" Hose 2.25" L (1)	221524	Momentary Multifunction Bezel White
221340	1/2" Clamps (2)	221543	Momentary Multifunction Wall Panel
31-102	Motor Shaft Seal	221545	Cable for Momentary Multifunction Control
31-114	Lock Nut 10-32 W/Nylon (3)		· ·
F144	#10 Lock Washer (Not Shown)	Repair Kits:	
1108A	Nut	DIAPUMPRK	Inlet Pump Repair Kit
161115	Impeller	MERK	Discharge Pump Repair Kit
161123	Macerator Blade	162400	Fittings and O-Rings for Inlet Pump
			990 .0

Marine Elegance Dimensional Drawing

BOWL TYPE	A	В	C	D	E	F	G
ME ANGLED BACK	18 3/8 (467)	12 1/4 (311)	(355)	12 (305)	14 (355)	8 1/2 (216)	2 1/8 (54)
ME STRAIGHT BACK	18 3/8 (467)	12 1/4 (311)	14 (355)	12 (305)	14 (355)	8 1/2 (216)	NA
ME - TALL ANGLED BACK	18 3/8 (467)	12 1/4 (311)	17 (432)	15 (380)	14 (355)	8 1/2 (216)	2 1/8 (54)
ME - TALL STRAIGHT BACK	18 3/8 (467)	12 1/4 (311)	17 (432)	15 (380)	14 (355)	8 1/2 (216)	NA





Atlantes Freedom with Vortex-vac Ordering Instructions

To find the correct part number for your application, please read the following instructions:

COLUMN 1

enter (AV) = for Atlantes Freedom with Vortex-Vac models

COLUMN 2

enter (H) = household bowl enter (L) = elongated bowl enter (B) = household bidet enter (C) = elongated bidet

COLUMN 3

enter (W) = white enter (A) = bone

COLUMN 4

enter (F) = Pressurized fresh water

This allows users to use the pressurized fresh water onboard to keep orders down associated with raw water intake. Features our Whisper Flush, designed for quiet operation.

enter (M) = sea water solenoid enter (R) = remote sea water pump

> This option allows users to install pump away from the head to reduce noise levels, allows for easier access to the pump and is ideal where longer runs are required.

enter (S) = sea/fresh option

This allows user to switch between fresh pressurized water and sea/raw water.

COLUMN 5

enter (012) = 12 volts enter (024) = 24 volts enter (012T) = 120/240 volt hook up options

COLUMN 6

enter (01) = Smart Toilet Control enter (02) = Handle Momentary

This option allows users to flush toilet with incoming water and discharge or discharge only depending on your requirements.

enter (03) = Handle Timed

This option includes a toilet control unit which allows for a timed flush operation while still controlling the intake and discharge separately, momentary flush lever will work if electronic timer fails.

enter (04) = Multifunction Momentary

We want to make sure you get the most convenience for your money.

Please feel free to contact us with questions, or to review additional features available for your custom application.

ATLANTES FREEDOM WITH VORTEX-VAC	BOWL SIZE/STYLE	COLOR	WATER SOURCE	VOLTAGE	CONTROL
AV	HHOUSEHOLD	WWHITE	FPRESSURIZED FRESH WATER	012 12 V	O1 SMART TOILET CONTROL (STC)
	LELONGATED	ABONE	M SEA WATER SOLENOID	024 24 V	02 HANDLE MOMENTARY
	BHOUSEHOLD BIDET		R REMOTE INTAKE PUMP	012T 120/240 V	03 HANDLE TIMED (STC)
	ELONGATED BIDET		SSEAFRESH		04 MULTIFUNCTION MOMENTARY

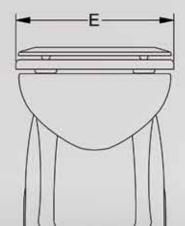


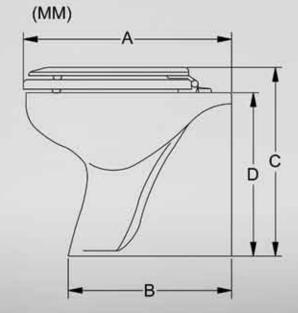


Atlantes Dimensional Drawing

BOWL TYPE	Α	В	С	D	E	F
STANDARD	19	15	17 3/16	15	13 3/4	14
	(482)	(380)	(440)	(380)	(350)	(355)
ELONGATED	21	18 1/4	17 3/16	15	14 1/2	14
	(545)	(465)	(440)	(380)	(368)	(355)

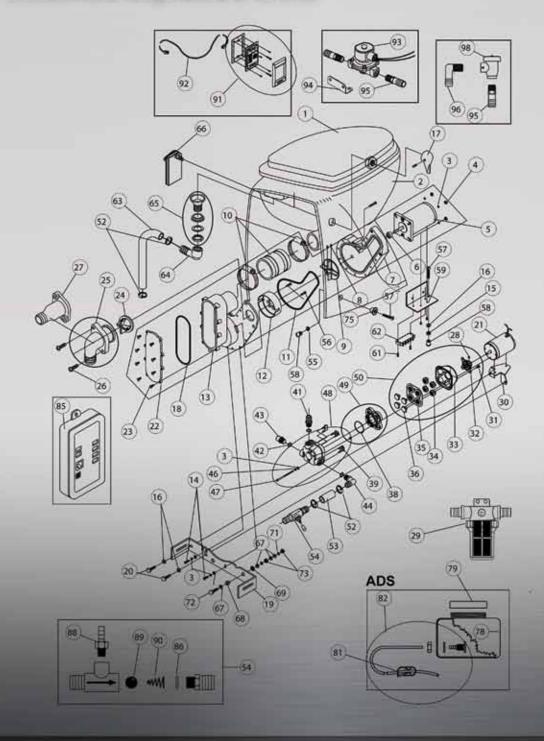
INCHES







Atlantes Exploded View



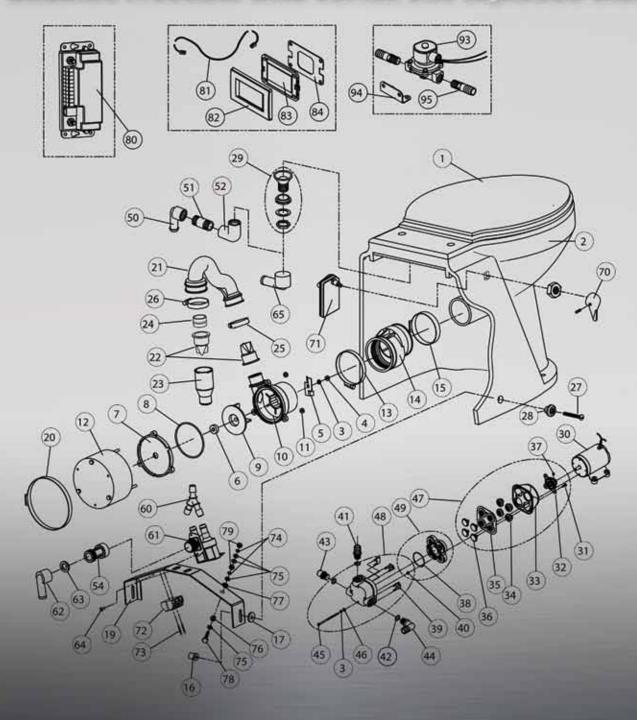


Atlantes Freedom Parts List

ITEM#	PART #	DESCRIPTION	ITEM#	PART #	DESCRIPTION	ITEM#	PART#	DESCRIPTION
1	1245+	Seat & Cover	42	162425	O-Ring (3)	WALL M	OUNTED FL	USH CONTROL
1	AL030+	Seat & Cover (elongated)	43	162415	Plug Fittting	91	ATW641	Flush Control w/ Bezel
2	AM001AW	Atlantes Bowl (Almond)	44	162405	3/4" Hose Barb 90° Fitting	92	31-618	Cable for Flush Control
2	AM001W	Atlantes Bowl (White)	46	F144	#10 Washer s/s Flat (4)			
2	AL001W	Atlantes Bowl	47	F162VT	Inlet Pump Mounting Bolt (4)			RESH WATER UNITS
		Elongated (White)	48	162100W	Upper Housing Assembly	93		1/2 GC Solenoid Valve 12V
2	AL001AW	Atlantes Bowl	49	162200W	Middle Housing Assembly	93	CWPS24B	1/2 GC Solenoid Valve 24V
		Elongate (Almond)	50	162300W	Lower Housing Assembly	93	CWPS32B	1/2 GC Solenoid Valve 32V
3	M23A	#10 Lockwasher S/S (19)	52	CH43	Hose Clamp S/S 3/4" (5)	95	CWPSMB	Mounting Bracket for CWPS
4	F111	10-32 S/S Nut (4)	53	CH42	3/4" PVC Hose	95	PLA14	1/2" MPT to 3/4"
5	AM60112	Discharge Motor 12 V	54	31-307W	T-Check Valve Assy.			Barbed Nipple (2)
5	AM60124	Discharge Motor 24V	55	CH57	Rubber Washer		CONTROL	
5	AM60132	Discharge Motor 32V	56	F106	Screw, Trilobular,	85	50112W	Toilet Control 12 Volt
6	31-102	Motor Shaft Seal			#6 x 3/4 Phil Pan Hd			for A7 & A8
7	AM110	Discharge Pump Back	57	F089	1/4-20x 2" Rnd Hd Screw (2)	85	50124W	Toilet Control 24 Volt
8	F105NP	1/4-28 Set Screw (2)	58	F035	Isolation Nut (3)		========	for A7 & A8
9	AM161	Grinder Impeller	59	AM165	Terminal Block Bracket	85	50132W	Toilet Control 32 Volt
10	AM031	Discharge Connection	60					for A7 & A8
		(set of 3 pcs)	61	F108	Screw #4 x 1 (2)		NIEDIC/ANT	I CIDILON)
11	AM114	Discharge Pump O Ring	62	ETB3	Terminal Block		HERIC(ANT	I-SIPHON)
12	AM162	Grinder Teeth	63	AM519	Intake Hose from		A BREAKER	A. 1
13	AM130A	Discharge Pump Body			Diaphragm Pump	98	PLAVB0-5	Atmospheric Vacuum
14	F143VT	10-32 x1" Pan Hd	64	1236E	Bowl Elbow	0.6	DI 442	Breaker
		Sltd Screw (2)	64	41-260	Bowl Elbow for	96	PLA13	1/2" NPT to 3/4 Hose Elbow
15	1226B	1/4-20 Nut s/n (2)			Fresh Water Units	95	PLA14	1/2" MPT to 3/4" Barbed
16	1118	1/4" Locking Star Washer (4)	65	1236AW	Spud Assembly			Nipple
17	AM665W	Handle S/S w/Set Screw	66	AM600W	Flush Control & Wire Harness	DADTCA	IOT SHOWN	
18 19	AM141 AM020B	Discharge Cover O Ring Pump Mounting Bar Bracket	67	M31	1/4" Brass Flat Washer (8)	PAKISI		Power Converter For
20	1119	1/4-20 x 3/4" Hex Hd	68 69	RNI	Nylon Shoulder Washer		NIAHZ4DA	120/240 VAC UNIT
20	1119	Screw (2)	71	F069	1/4" Fiber Washer			120/240 VAC UNIT
21	1660*	Pump Motor *	71	HLWQB HSB1	1/4"Split Lockwasher 1/4-20 Brass Screw (2)	ADDITIO	ONAL ACCES	CODIEC
22	AM140	Discharge Cover	72	M30			BLE FROM R	_
23	F148VT	8-32x1/2 s/s Truss Hd	75 75	AM028	1/4-20 Brass Nut (4) Bushing	AVAILA	1PCP22	C.P. Cleans Potties, 22 OZ
23	114011	Screw (8)	85	501*W	Toilet Control for A7 & A8			Cleans Hoses, Tanks
24	C254	Joker Valve	85	501*W	Toilet Control for A9		II CHOAL	and MSD (gal.)
25	1222AW`	90 Degree Elbow	03	JUZ VV	Tonet Control for A9		SFH	Saniflex Hose 1 1/2"
26	F147VT	3/8-16x 1 1/2 Rnd Hd Screw	OPTION	AL DEODOE	RANT/SALT FEED		3111	(sold by foot)
(2)	, , , ,	5,5 .5X 1 1/2 maria serew		IST (ADS)	UNIT, JALI I LLD		163000	Seawater Inline Strainer
27	1222B	Straight Discharge	78	31-301	Salt Feed Tank		TD90323	Vented Loop 38mm White
28	F005	1/4-20 x 5/16" SS Hex SOC	79	31-302	Salt Feed Tank Cap		TD90319	Vented Loop 19mm White
29	163000	Seawater Inline Strainer	81	31-304C	Plastic Tubing Clamp			Aquavalve White with (3)
30	AM515	Atlantes Inlet Pump	82	31-304W	Assembly			TD90294 Tails
		Mounting Brkt	-				AHDA1W	Internal Vented Loop
31	F172	Plastite Screw #10 x 1/2" (4)	OPTION	AL T-CHECK	VALVE PARTS LIST			
32	162325	A Bearing Plate	54	31-307W	T-check Valve Assy.	+ Specify	Color	
33	162305	Lower Housing	86	31-307E	O-Ring	,,		
34	162320	Piston Seat (4)	88	31-308W	Siphon T Check Valve	* Specify	Voltage (12, 2	24 or 32 volt)
35	162310	Diaphragm	89	CH12	Check Ball	,,	3-(-2/-	
36	162315	Piston (4)	90	CH8	Check Valve Spring			
38	162225	O-Ring						
39	162420	Fitting Clip (3)						
<i>1</i> 1	162/10	3/// Hose Barh Straight						



Atlantes Freedom with Vortex Vac Exploded View








Atlantes Freedom with Vortex Vac Parts List

	State St			without the motion	Self-self (self-self-self-self-self-self-self-self-
ITEM#	PART#	DESCRIPTION	PRESS	URIZED FRESH	I WATER UNITS
1	1245+	Seat & Cover	60	221362	Y Fitting
1	AL030+	Seat & Cover (Elongated)	61	221353	Solenoid Valve 12VDC D90
2	AM002W	Atlantes Bowl (White)	51	221354	Solenoid Valve 24VDC D90
2	AM002AW	Atlantes Bowl (Bone)	62	221365	Inlet Adapter Assembly 90 Degrees
2	AL002W	Atlantes Bowl Elongated (White)			(Includes Item 63)
2	AL002AW	Atlantes Bowl Elongated (Ivory)	63	221361	Inlet Adapter Washer
3	M23A	#10 Lockwasher SS (5)	64	F201	Screw: M4 x 10mm SS Pan Hd Phillips
4	1108A	10-32 SS Nut	65	PLA29	Elbow: 3/4 FPT x 1/2 Barbed
5	161123	Macerator Blade	66	SF50W	SEA FRESH: Check Valve Housing
6	31-102	Motor Shaft Seal		MOUNTED FL	9
7	221110	Discharge Pump Seal Plate	70	AM665W	Handle SS W/Set Screw
8	221105	O-Ring	71	AV600W	Flush Control & Wire Harness
9	161115	Impeller	72	ETB3	Terminal Block 3 Poles
10	221115	Discharge Pump Macerator Housing	73	F108	Screw #4 x 7/8" (2)
11	31-114	Lock Nut 10-32 W/Nylon	74	HLWQB	1/4"Split Lock Washer
12	221012	Discharge Motor 12 V	75	M31	1/4" Brass Flat Washer
12	221024	Discharge Motor 24V	75 76	31-722	Nylon Shoulder Washer
13	221125	Bowl Throat Adapter Clamp - Pump	77	F069	1/4" Fiber Washer
14	AM221120	Bowl Throat Adapter	77 78	HSB1	1/4-20 Brass Screw
15	221126	Bowl Throat Adapter Bowl Throat Adapter Clamp - Bowl	76 79	M30	1/4-20 Brass Screw 1/4-20 Brass Nut
16	F035	Isolation Nut (2)		T TOILET CON	
17	CH57	Rubber Washer (2)			
19	AM021	Pump Mounting Bracket	80	STC548	Smart Toilet Control (12 & 24VDC)
20	221127	Discharge Motor Mounting Clamp	81	STC545	Control Cable 7ft
21	221127	Discharge Hose	82	221524	Wall Switch Cover Plate-White
22	221140	Joker Valve (2)	82	221524A	Wall Switch Cover Plate - Ivory
22			83	STC543	Touch Panel W/Back Plate
	221145	Discharge Adapter Fitting	84	221525	Touch Panel Gasket
24	221146	Joker Valve Insert	MULTI		DMENTARY CONTROL
25	221160	Discharge Hose Clamp (small)		221153	Manual (Relay) Control
26	221165	Discharge Hose Clamp (large)		W183C	Cable for Multifunction Control
27	F089	Screw: 1/4-20x 2" (2)		SF71	Frame, Vimar
28	AM028	Bushing		SF74	Bezel, Vimar White
29	1236AW	Spud Assembly		SF77	Switch Vimar
REMOTE	INTAKE PUMP		SOLEN	NOID VALVE PE	RESSURIZED SEAWATER UNITS
30	1660*	Pump Motor *	93	CWPS12B	1/2 GC Solenoid Valve 12V
31	F172	Plastite Screw #10 x 1/2" (4)	93	CWPS24B	1/2 GC Solenoid Valve 24V
32	162325A	Bearing Plate	93	CWPS32B	1/2 GC Solenoid Valve 32V
33	162305	Lower Housing	94	CWPSMB	Mounting Bracket for CWPS
34	162320	Piston Seat (4)	95	PLA14	1/2" MPT to 3/4" Barbed Nipple (2)
35	162310	Diaphragm	PARTS	NOT SHOWN	
36	162315	Piston (4)		RTME12D	Power Converter for 120/240VAC UNIT
37	F005	1/4-20 x 5/16" SS Hex SOC		ADS	Deodorant System (Seawater Models)
38	162225	O-Ring		221170	Discharge Hose Strap
39	162420	Fitting Clip (3)		221335	Hose, 1/2 inch
40	162135	Cone Seal (4)		221340	Hose Clamps, 1/2 inch
41	162410	3/4" Hose Barb Straight		F071	Nylon Shoulder Washer (2)
42	162425	O-Ring (3)		VCAP+	Vinyl Cap (2)
43	460445	Plug Fittting	ADDIT		SORIES AVAILABLE FROM RARITAN
44	162415 162405	3/4" Hose Barb 90° Fitting			.P. Cleans Potties, 22 OZ
45	F162VT	Inlet Pump Mounting Bolt (4)			leans Hoses, Tanks and MSD (gal.)
46	F144	#10 Washer SS Flat (4)			aniflex Hose 1 1/2" (sold by foot)
47	162300W	Lower Housing Assembly			eawater Inline Strainer
48	162100W	Upper Housing Assembly			ented Loop 38mm White
49	162200W	Middle Housing Assembly			ented Loop 19mm White
50	1236E	Bowl Elbow			quavalve White with (3)TD90294 Tails
51	AM012	Nipple			nternal Vented Loop
52	AM011	Elbow		rify Color	
32	AIVIOTT	LIDOW		ify Voltage (12, 2	24 or 32 volt)







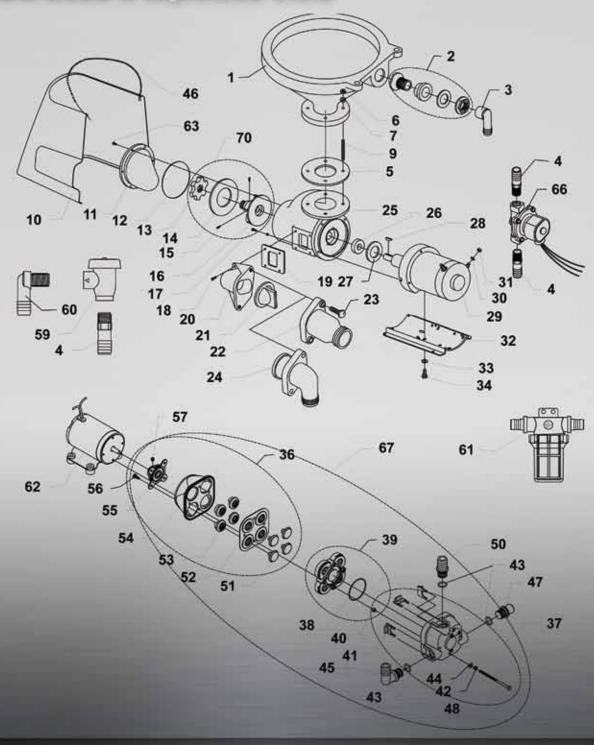


Grown Head Parts List

ITEM#	PART #	DESCRIPTION	ITEM#	PART#	DESCRIPTION
1	1118	Lockwasher (4)	49	G13	Pump Impeller
2	1203B1	"O" Ring	50	G15	Impeller Washer (2)
3	1222AW	Discharge Ell and Flange	51	G13W	Pump Impeller w/(2) G15
4	1222B	Straight Discharge	52	G2M	Impeller Wear Plate
4	1222BW	Straight Discharge Assembly (Incl. 1222B,	53	M23A	Lockwasher (4)
		CH90, CH92, [2]1115, C253, [4]CH27)	54	M30	Hex Nut, Brass (2)
5	1226B	Bowl Mounting Nut (4)	55	M31	Flat Washer, Brass (2)
6	1341	Discharge Screw (2)	56	RNI	Nylon Bowl Mounting Washer (4)
7	31-102	Motor Shaft Seal	57	VCAP	Vinyl Cap (bowl nut cover)
8	C253	Joker Valve			
9	CH102MW	Intake Pump Assembly, Complete	MISCELL	ANEOUS RELAT	ED PARTS
10	CH119MW	Discharge Impeller Assy.		PART#	DESCRIPTION
		(Incl. CH119M, [2]F149VT)		1234	Bowl Gasket (fits all Raritan toilets)
11	CH12	Check Ball		1236AW	Bowl Spud Assembly
12	CH120	Discharge Pump Wall		1237W	Marine-size Bowl,
13	CH121	Macerator		1237 W	Round Top Rim (White only), Incl.1236AW
14	CH136	Siphon Cap for Shroud Bottle		1238A	Seat and Cover for Marine-size Bowl
15	CH15DD	End Bell		.2557.	(White only)
16	CH18W	Front Cover (w/"O" ring)		1244W	Household-style Bowl, Oval Top Rim
17	CH2	Pump Body (w/shaft seal)			available in White or Bone, includes
18	CH25	Front Cover "O" Ring		1236AW 1245	Seat and Cover for
19	161107	Front Cover Screw (6)			Household-Style Bowl
20	CH27	Mounting Screw (4)		163000	In-Line Strainer
21	CH291	Shroud (2 pcs.)		1PCP22	C.P., Cleans Potties, Bio-enzymatic, 22 oz.
22	CH291ALM	Shroud, Bone (2 pcs.)		CDS*	Continuous Duty Solenoid Relay
23 24	CH29A CH29B	Shroud Bottle (Concentrate Reservoir) Shroud Screw (2)		CHTT9	Hose Clamp for 1 1/2" I.D. Hose
25	CH29B	Shroud Assembly, Complete w/bottle, Cap		CON22	Raritan Concentrate 22 oz.
25	CHZ9ATW	and Siphon		CSRK	Repair Kit (Centrifugal DischargeSeries)
26	CH336W	Siphon Assembly, Complete			Includes: CH25, CH92, 1234, CH12, G13,
20	CHISSOW	(Incl. CH136, CH37, CH37E)			CH8, CH37E, RNI, CH120, C253, CH59,
27	CH34	Woodruff Key			31-102, CH7, G15, 1203B1and CH57
28	CH37	Siphon Tubing		CDPUMPRK	Crown Head CD Series & CHII
29	CH37E	Siphon Check Valve			Intake Pump Repair Kit (built before 4/95
30	CH38	Bowl Stud (4)			Includes:1203B1, CH12, G13, G2M, 31-102,
31	CH42	Hose		CDDICDIC	CH7 and G15
32	CH43P	Hose Clamp (2)		CDDISRK	Crown Head CD Series Discharge
33	CH5VW	Pump Plug, Vented(Incl. 1203B1 O Ring)			Repair Kit; Includes: 1234, CH120, CH57, CH92, C253, CH25 and CH59
34	CH50CW	Bowl Elbow w/Siphon Intake		CR1	Discharge Impeller and Macerator
35	CH51	Base Screw (4)		CNI	Assy. (incl. CH120, CH121, F149VT[2], and
36	CH52	Rubber Mounting Strip (2) (Not Shown)			CH119MW)
37	CH53	Pump Mounting Screw (4)		PBS	Pushbutton Switch
38	CH55A	Base Plate		RHT4	Inline Check Valve for 1 1/2" I.D. Hose
39	CH57	Slinger		RTC*	Raritan Solid State Timer
40	CH58	End Bell Screw (4)		RTCH24DA	Rectified Transformer (for 120
41	CH59	Seal with Stainless Steel Spring			or 240 VAC input)
42	CH6	Pump Cover Plate		SFH	Saniflex Hose, 1 1/2" I.D. (sold by the foot)
43	CH7	Pump Gasket		SL	Super-Lube 1/2 oz. Tube
44	CH8	Check Valve Spring		TD90319	Vented Loop 3/4"
45	CH90	Discharge Adapter		TD90323	Vented Loop 1 1/2"
46	CH92	Adapter Gasket		TD90314W	Y-Valve for 1 1/2" I.D. Hose
47	CHM*	Motor			



Grown Read II Exploded View







Grown Head II Parts List

ITEM#	PART#	DESCRIPTION	ITEM#	PART #	DESCRIPTION
1	1244AW	Household-Style Bowl Assembly, (Bone) includes 1236AW	44 45	F144 162405	Mounting Bolt Washer (4) 3/4" Hose Barb - 90° Fitting
1	1244W	Household-Style Bowl Assembly, (White)	46	C250	Beaded Wire Tie
		includes 1236AW	47	162415	Plug Fitting
1	1245	Household-Style Seat and Cover (White)	48	F162VT	Mounting Bolt
		(Not Shown)	50	162410	3/4" Hose Barb - Strai
1	1245A	Household-Style Seat and Cover (Bone)	51	162315	Piston (4)
		(Not Shown)	52	162310	Diaphragm includes 162315
1	1237W	Marine-size Bowl Assembly (White)	53	162320	Piston Seat (4) includes 162315
	42204	includes 236AW (Not Shown)	54	162305	Lower Housing includes 162315
1	1238A 1236AW	Marine-size Seat and Cover (White) (Not Shown)	55 56	162325A	Bearing Plate Assembly includes F005, 162315
2		Bowl Spud Assembly		F020	Piston Fastener (4)
3	1236E PLA14	Bowl Elbow	57 59	F005 PLAVB0-5	Set Screw
5	1234	Male Adapter 1/2 MNPTx3/4 Barb Bowl Gasket	60	PLAVBU-5 PLA13	Atmospheric Vacuum Breaker Elbow, 1/2" NPT x 3/4"
6	123 4 1226B	1/4" - 20 S/S Hex Nut (4)	61	163000	In-line Strainer
7	RNI	Nylon Shoulder Washer (4)	62	1660*	A Remote Motor
9	CH38	Bowl Stud (4)	63	CH26	Front Cover Screw
10	C246	Lower Cover, Bone, Household-Style	67	162000W	Intake Pump Assembly
10	C247	Lower Cover, White, Household-Style	07	102000	includes 162100W,162200W, 162300W
11	CH18W	Front Cover w/"O" Ring		164000	Heavy Duty Push Button Switch (Not Shown)
12	CH25	Front Cover O-Ring		166000	Diaphragm Intake Pump Assembly 12V
13	CH121	Macerator		.0000	includes 162100W, 162200W, 162300W and
14	CH120	Discharge Pump Wall			1660*A
15	F149VT	Set Screw (2)		166100	Diaphragm Intake Pump Assembly 24V
16	CH119MW	Discharge Impeller Assy. includes CH119M,			includes 162100W, 162200W, 162300W and
17	CH58	Fillister Head Screw (4) 10-32x3/4" S/S			1660*A
18	CH27	Mounting Screw (4)10-32x5/8" S/S		166200	Diaphragm Intake Pump Assembly 32V
19	CH92	Square Rubber Gasket			includes 162100W, 162200W, 162300W and
20	C290	Discharge Adapter			1660*A
21	C253	Joker Valve		CH52	Rubber Mounting Strip (2), (Not Shown)
22	1222B	Straight discharge	70	CR1	Discharge Impeller and Macerator Assembly
23	1341	Discharge Screw (2)			includes CH120, CH121, F149VT(2), CH119MW
24	1222AW	90 Degree Discharge (opt.)		F173	Screw: Plastite, #6 x 1/2 Phil Pan Head
25	CH15DD	End Bell	WATER	SOLENOID V	/ALVE
26	CH59	Seal	66	CWPS*B	1/2" Water Solenoid Valve
27	CH57	Rubber Slinger		CWPSMB	Mounting Bracket for CWPS (Not Shown)
28 29	CH34 C2M*	Woodruff Key			
30	M31	Crown Head II Motor, 12, 24, 32 VDC #14 Brass Washer (4)	ADDITIO		SSORIES AVAILABLE
31	M30	1/4" - 20 Brass Nut (4)		TC*+	Toilet Control (Not Shown)
32	CH55	Base Plate		RTC*	Raritime Solid State Timer with Solenoid
33	1118	Lockwasher (4)		CELL	(Not Shown)
34	CH51	Base Mounting Screw (4)		SFH	Saniflex Hose 1 1/2 inch, White(Not Shown)
36	162300W	Lower Housing Assembly		SWF100+	Flush Control (Not Shown)
37	162100W	Upper Housing Assembly		TWK TD90323	Toilet Water Kit (Not Shown)
38	162225	O-Ring			Vented Loop 1_" (Not Shown) Rectified Transformer (for 120/240 VAC input)
39	162200W	Middle Housing Assembly			"Y" Valve, 1 1/2 inch
40	162135	Cone Seal		103031400	r valve, 1 1/2 men
41	162420	Fitting Clip (3)	* Specify	Voltage	
42	M23A	#10 Lockwasher (4)	+ Specify		
43	162425	Fitting O-Ring (3)			



Sealira Ordering Instructions

To find the correct part number for your application, please read the following instructions:

COLUMN 1

enter (160) = Sea Era models

COLUMN 2

enter (H) = white household size bowl

enter (M) = white marine size bowl

enter (L) = conversion kit

This allows users to replace base of electric or manual toilet for added convenience.

COLUMN 3

enter (I) = our integral pump

enter (R) = Remote Sea Water pump

This options allows users to install pump away from the Head to reduce noise levels, allows for easier access to the pump and is ideal where longer runs are required.

enter (F) = fresh water solenoid

This allows users to use the pressurized fresh water onboard to keep orders down associated with raw water intake. Features our Whisper Flush, designed for quiet operation.

COLUMN 4

enter (0) = straight discharge and 90 degree

COLUMN 5

enter (12) = 12 volts

enter (24) = 24 volts

enter (32) = 32 volts

enter (12T) = 120/240 volt hook up options

COLUMN 6

enter (03) = momentary fill/dry flush switch

Note: Only available with remote pump (R) and freshwater solenoid (F) models.

Allows users to fill, or empty bowl, and or momentary flush options depending on your requirements to minimize water usage.

We want to make sure you get the most convenience for your money. Please feel free to contact us with questions, or to review additional features available for your custom application.

	H Household-size, white bowl M Marine-size, white bowl L Conversion Kit	I Integral pump R Remote Seawater Pump F Freshwater Solenoid	O Straight & 90 Degree Discharge	12 Specify 24 Voltage 32 24T 120/240	03 SWF100 momentary fill/dry flush switch
--	---	--	--	---	--





Sealina Toffet Requirements

Wiring: 10 ga., will increase depending on distance from source

Circuit: 12V – Freshwater Model 25 amp

Intake Pump Model 25 amp

Power: Freshwater Model 13 amps

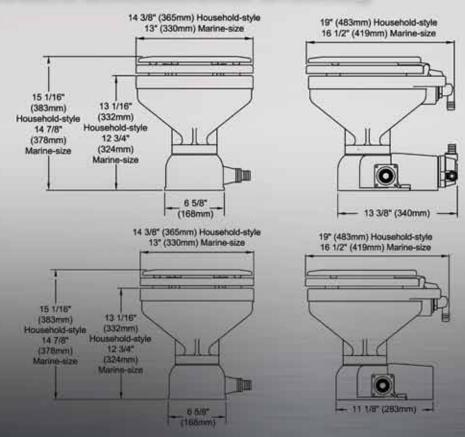
Intake Pump Model 23 amps

Water Supply: 3/4" line 3 gallons per minute, minimum pressure 5psi

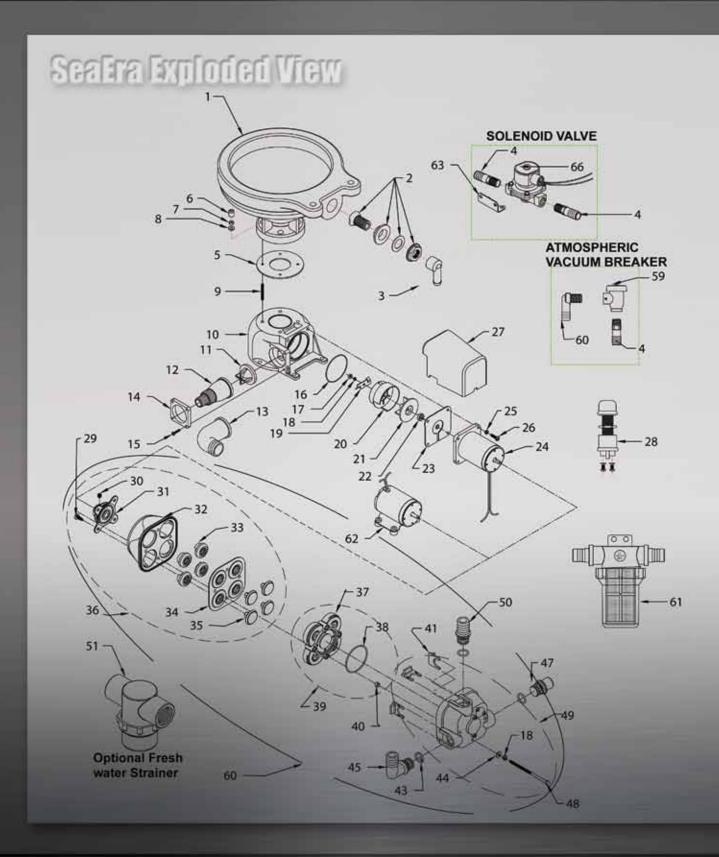
Discharge: 1.5" ID hose required for 90 degree discharge and straight accepts either 1" or 1 ½"

Optional: Wall switch control, holding tank full indicator on switch

Sealtra Dimensional Drawing











Sealtra Parts List

.90000

ITEM#	PART #	DESCRIPTION	ITEM #	PART#	DESCRIPTION
1	1237	Marine-Size Bowl	38	162225	O-Ring
1	1244	Household-Style Bowl	39	162200W	Middle Housing Assembly
2	1236AW	Bowl Spud Assembly	40	162135	Cone Seal
3	1236E	Bowl Elbow	41	162420	Fitting Clip (3)
3	41-260	Bowl Elbow (Freshwater Models Only)	43	162425	Fitting O-Ring (4)
5	1234	Bowl Gasket	44	F144	Mounting Bolt Washer (4)
6	VCAP	White Vinyl Cap	45	162405	3/4" Hose Barb - 90° Fitting
7	1226B	1/4-20 Hex Nut (4)	47	162415	Plug Fitting
8	RNI	Shoulder Washer	48	F162VT	Mounting Bolt
9	CH38	Water Solenoid Valve Mounting Bracket	49	162100W	Upper Housing Assembly
10	161105	Base	50	162410	3/4" Hose Barb - Straight Fitting (2)
11	C254	Joker Valve	51	190601	Inline Fresh Water Strainer (optional)
12	161130	Discharge Fitting	61	163000	Inline Strainer
13	1222AW	90° Discharge Fitting			
14	161125	Discharge Mounting Flange			cluded with INTEGRAL MODELS
15	F164	Discharge Mounting Flange Fastener(4)	27	161140	Motor Cover Integral
16	161107	Seal Plate O-Ring	۸ ططاند:	onal Baute In	cluded with REMOTE MODELS
17	1108A	Macerator Nut		161135	Motor Cover
18	M23A	Macerator Lockwasher (5)	62	1660*A	Intake Motor
19	161123	Macerator Blade	02	166000	Remote Intake Pump, 12V DC
20	161120	Impeller/Macerator Housing		166100	Remote Intake Pump, 24V DC
21	161115	Impeller		166200	Remote Intake Pump, 32V DC
22	31-102	Shaft Seal	64	162000W	Remote Intake Pump W/O Motor
23	161110	Seal Plate	0-7	102000	nemote intake i dirip w/O wotoi
24	1610*	Discharge Motor	Additi	onal Parts In	cluded with FRESHWATER MODELS
25	HW1	Mounting Screw Lockwasher (4)	4	PLA14	1/2MNPT X 3/4 Hose Barb
26	1226	Mounting Screw (4)	27	161135	Motor Cover
28	164000	Push Button Switch	59	PLAVB0-5	Atmospheric Vacuum Breaker
29	F172	Plastite screw #10 x1/2"	60	PLA13	1/2 MNPT to 3/4 Hose Barb Elbow
30	F005	Set Screw	63	CWPSMB	Water Solenoid Valve Mounting Bracket
31	162325A	Bearing Plate Assembly includes #162315	66	CWPS*B	1/2" GC Solenoid Valve
32	162305	Lower Housing includes #162315			
33	162320	Piston Seat (4) includes #162315	REPAI		
34	162310	Diaphragm includes #162315		DIAPUMPRK	
35	162315	Piston (4)		SEADISRK	SeaEra Discharge Repair Kit
36	162300W	Lower Housing Assembly			
37	162205	MIDDLE HOUSING	* Specif	y DC Voltage (12, 24, 32)

specify 2 c venage (12, 2 1, 52,



Repair Parts

Most parts are available to be purchased individually. To simplify annual overhaul or repairs, we also provide kits that contain the most commonly ordered parts.

DETERMINING PROPER REPAIR KITS FOR ELECTRIC TOILETS:

Product Name	Retrofits Complete Unit	Repair Kit for Pump	Intake Pump	Discharge
Atlantes Freedom Before 4/95 inlet pump repairs contact Raritan tech support.		order intake and discharge pump kits	DIAPUMPRK	
Atlantes Pressurized Freshwater Model e.g. AF12 01/90- current		N/A	N/A	ATDISRK
Atlantes Remote or Integral Impeller Pump 01/90- 06/02		order intake and discharge pump kits	N/A	ATDISRK
Atlantes Remote or Integral Diaprahm Pump 06/02- current		order intake and discharge pump kits	DIAPUMPRK	ATDISRK
Crown Head Deep Draft(DD)- 12V Draws 50 Amps 01/67-01/87	CRI- Converts DD to CD Series Macerator	CDRK	CHPUMPRK	
Crown Head Standard_ 12V Draws 30 Apms 01-65 -01/87		CHRK	CHPUMPRK	CHDISRK
Crown Head CD Series (Centrifugal Discharge) 12V Draws 36 Amps 02/87- current		CSRK	CDPUMPRK	CDDISRK
Crown Head II Pressurised Fresh Water Model e.g. C2F12 12/90- current		N/A	N/A	CDDISRK
Crown Head II Models witth SPP Intake Impeller Pump 12/90- 4/95		order intake and discharge pump kits	CDPUMPRK	CDDISRK
Crown Head II Models with AM200 Intake Impeller Pum 04/95- 06/02 Before 4/95 inlet pump repairs contact Raritan tech support.	p	order intake and discharge pump kits	N/A	CDDISK
Crown Head II Models with Intake Diaprahm Pump 06/02- current		order intake and discharge pump kits	DIAPUMPRK	CDDISRK
Sea Era All Models			DIAPUMPRK	SEADISRK
Marine Elegance All Models			DIAPUMPRK	MERK

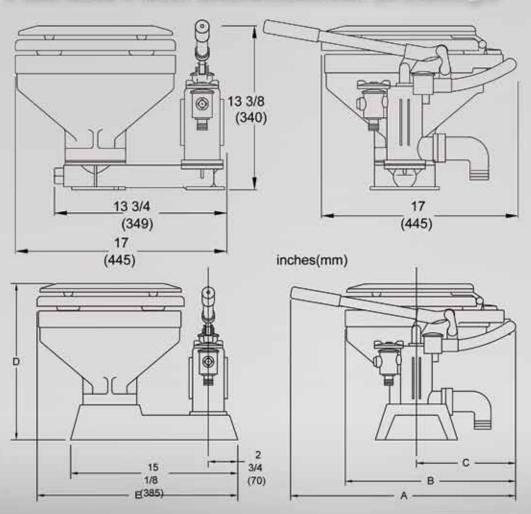
LIST OF PARTS CONTAINED IN ELECTRIC TOILET REPAIR KITS:

-	_	
ATDISRK 31-102 AM031 AM114 AM141 C254 SL1CC VT	ATLANTES DISCHARGE PUMP KIT MOTOR SHAFT SEAL 2X2 PVC CONNECTION DISCHG. PUMP O-RING O-RING C254 JOKER VALVE SUPER LUBE: 1 CC PACKET VIBRA-TITE PACKETS	QTY 1 1 1 1 1 2 2
ATPUMPRK 31-102 31-307E AM220 AM231 AM514 CH12 G15 G2AS SL1CC	ATLANTES & CHII (POST 4/95) MOTOR SHAFT SEAL O-RING: T-CHECK ASSY/RCV INLET PUMP IMPELLER ATLANTES INLET PUMP FRONT O-RING CHECK BALL: 5/8 IMPELLER WASHER BRASS WEAR PLATE SUPER LUBE: 1 CC PACKET	QTY 1 1 1 1 1 1 2 1 4
CDDISRK 1234 C253 CH120 CH25 CH57 CH59 CH92 SL1CC	CROWN HD. CD SERIES DISCH BOWL GASKET WHITE C253 JOKER VALUE RED DISCHG. PUMP WALL, BLACK CH. FRONT COVER O-RING RUBBER SLINGER SEAL: 316 S/S SPRING SQUARE RUBBER GASKET SUPER LUBE: 1 CC PACKET	QTY 1 1 1 1 1 1 1 2
CDPUMPRK 1203B1 31-102 CH12 CH7 G13 G15 G2M SL1CC	CROWN HD. CD SERIES PH: NILET O-RING MOTOR SHAFT SEAL CHECK BALL: 5/8 PUMP GASKET G13W PUMP IMPELLER IMPELLER WASHER WEAR PLATE SUPER LUBE: 1 CC PACKET	QTY 1 1 1 1 1 2 1 2
CHDISRK 1234 C253 CH1117W CH25 CH57 CH59 CH91 CH92 M13	CROWN HD. (PRE 10/87) BOWL GASKET WHITE C253 JOKER VALVE RED FLAPPER VALVE ASSY. STD CH: FRONT COVER O-RING RUBBER SLINGER SEAL: 316 5/S SPRING ROUND RUBBER GASKET SQUARE RUBBER GASKET O-RING	QTY 1 1 1 1 1 1 1 1 2
CHPUMPPRK CH11 CH12 CH7A G13 G15 G2AS G4 SL1CC	CROWN HD. (PRE 10/87), GM PUMP SHAFT SEAL CHECK BALL: 5/8 PUMP GASKET G13W PUMP IMPELLLER IMPELLER WASHER BRASS WEAR PLATE PLUG WASHER SUPER LUBE: 1 CC PACKET	QTY 1 1 1 1 2 1 1 2
DIAPUMPRK 162200W 162310 162315 162425 F172	DIAPRAGHM PUMP KIT MIDDLE HOUSING DIAPHRAGM PISTON O-RING SCREW: 10 X 1/2	QTY 1 1 4 3 4
SEADISK 1234 161107 31-102 C254 RNI SL1CC VCAP	SEAERA DISCHARGE KIT BOWL GASKET WHITE O-RING MOTOR SHAFT SEAL C254 JOKER VALVE NYLON SHOULDER WASHER SUPER LUBE: 1 CC PACKET VINYL CAP	QTY 1 1 1 1 4 1 4
MERK 221105 221135 31-102	MARINE ELEGANCE DISCHARGE KIT O-RING JOKER VALVE MOTOR SHAFT SEAL	QTY 1 2 1



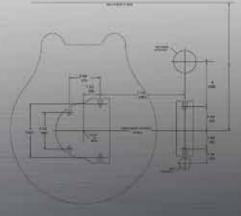


PHII and PHEII Dimensional Drawings



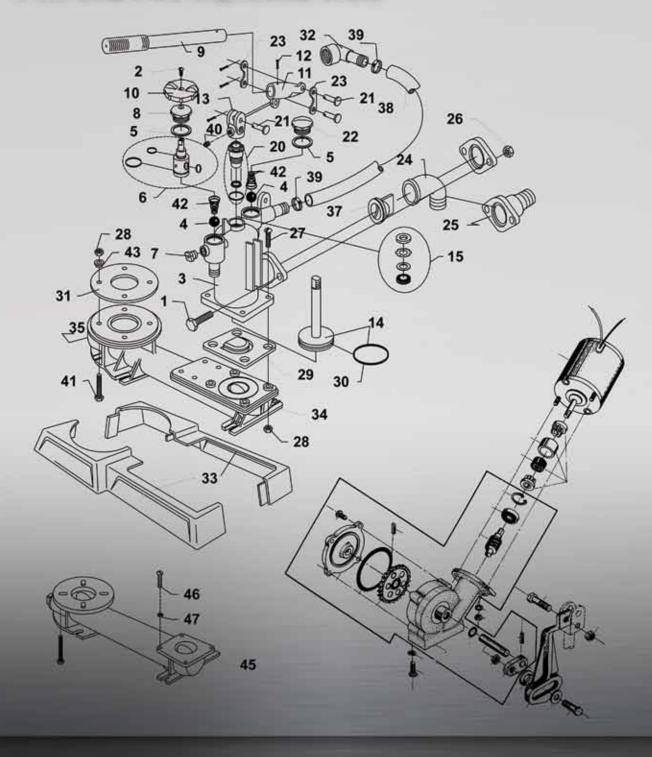
BOWL TYPE	Α	В	С	D	E
MARINE	20	17 3/8	10 1/2	14 1/4	18
	(588)	(442)	(267)	(362)	(458)
HOUSE-HOLD	22 3/4	20 3/8	11 3/4	14 1/2	18 1/4
	(578)	(518)	(300)	(368)	(464)

INCHES (MM)





PHII and PHC Exploded View







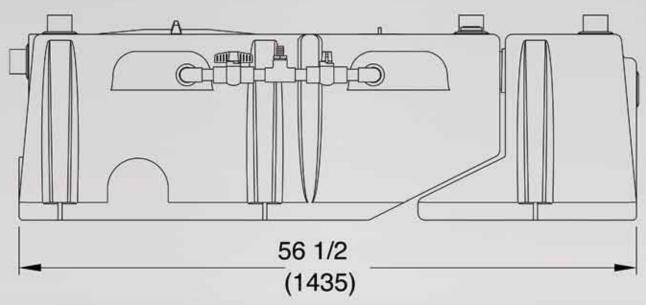
PHII and PHEII Parts List

. 50000

ITEM#	PART #	DESCRIPTION	ITEM#	PART#	DESCRIPTION
1	1115	3/8"-16 x 1 1/2" Hex Head S/S Bolt(2)		1106W	Coupling w/Sleeve, Complete
2	1124	1/4"- 20 x 1/2" R.H. Machine Screw		1108A	Motor Mounting Nut (2)
3	1200CW	Pump Housing		1109*	Motor (12, 24V DC)
4	1201	Intake and Discharge Valve Ball (2)		1110	O Ring
5	1202	Intake and Discharge Valve Gasket (2)		1112	Link
6	1203BW	Intake Valve Body w/"O" Rings (1203B, 1203B1,		1113	Link Pin, Worm Gear Pin
		1203B2, 1203B3)		1115	3/8" - 16 x 1 1/2" Hex Head S/S Bolt
7	1203W	Air Valve Assembly		1115A	3/8" - 16 Hex Jam Nut S/S
8	1204B	Intake Valve Cap		1116BW	Connecting Rod Assy. (1116B,1114B,1114D)
9	1206W	Handle		1117B	Crank Bolt
10	1209BW	Valve Handle		1118	Lock Washer (4)
11	1210	Handle Socket		1119/1119A	Hex Head Screw (4)
12	1210A	Cotter Pin (4)		1120W	Worm Gear Assy.(1111, 1113, 1120)
13	1211PL	Piston Rod Yoke		1122	O Ring
14	1212W	Piston Rod Assembly w/"O" Ring (1232MS)		1123	Gear Box Cover
15	1213W	Piston Rod Seal Assembly, Pre-6/92,		1124	1/4"- 20 x 1/2" R.H. Machine Screw(4)
		(Incl. 1213A, B, C, D)		M23A	#10 Lockwasher S/S (2)
	1213A	U Cup Seal (Pre-6/92)			
	1213B	Delrin Washer (Pre-6/92)	PHC PAR		
	1213C	Snap Ring (Pre-6/92)	46	1226A	Housing Screw 1/4"-20 x 1 1/4" S/S (4)
	1213D	White Neoprene Washer (Pre-6/92)	47	1226C	Plastic Spacer Washer (4)
20	1214W	Piston Shaft Seal Cartridge Assy	45	1301PW	Toilet Base Assembly (1301P, 1343)
		(1214, 1214A, 1214B) Fits pumps mfg. after 6/92	41	F081	Bowl Bolt 1/4"- 20 x 2" S/S Hex head
21	1216	Clevis Pin (3)	BOWL &	CEAT	
22	1217	Discharge Valve Cap	DOWLG	1236AW	Spud Assy.
23	1218	Fulcrum Link (2)		1237W	Marine-size Bowl Assy.
24	1222AW	90° Discharge w/Flange (Std.)		1244W	White Household-Style Bowl Assy.
25	1222B	Straight Discharge (Opt.)		1238A	Marine-Size Seat & Cover
26	1223B	Flange Nut 3/8"-16 S/S (2)		1245	Household-Style Seat & Cover
27	1226	Housing Screw 1/4"-20 x 1" S/S (4)		VCAP	Vinyl Cap(4)
28	1226B Nut	1/4"-20 S/S (8)		V C/ (I	villyi Cup(+)
29	1228CW	Flapper Valve Assembly (1/2" Holes)	OVERHA	UL KITS	
30	1232MS	Piston "O" Ring		PHRKII	PHII&PHEII-U-Cup Seal (mfg.before6/92)
31	1234	Bowl Gasket		PHRKIIC	PHII&PHEII-Cartridge Seal (mfg.after 6/92)
32	1236E	Bowl Elbow		PHIIPUMP	PHII Pump Replacement Assembly
33	1246W	Base Cover (2 pcs.)	CONVED	SION KITS	
34	1248W	Base w/Plug	CONVER	PHECKII*	Conversion Kit from Manual to Electric
35	1249	Base Plug		FFIECKII	Conversion Kit from Manual to Electric
	1250W	Base and Cover Assy.(1246W and 1248W)	RARITAN	INSTALLATIO	ON ACCESSORIES
37	C253	Joker Valve		163000	In-Line Strainer
38	CH42	Hose (_"I.D.)		164000	Push Button Switch
39	CH43P	Hose Clamp (2)		1PCP22	C.P., Cleans Potties, Bio-Enzymatic, 22 oz.
40	F005	1/4"- 20 x 5/16" S/S Socket Set Screw		CHTII	Compact Holding Tank - 5 gallon
41	F081	Bowl Bolt 1/4"-20 x 2 S/S Hex head		CON22	Concentrate 22 oz. Bottle
42	LWS	Intake and Discharge Valve Spring (2)		SFH	Saniflex Hose (sold by the foot)
43	RNI	Nylon Shoulder Washer (4)		SL1CC	Super Lube Tube
DARTE	OR ELECTRIC	DRIVE		TWK	Toilet Water Marine Head Disinfectant Kit
PARIST				TD90319	3/4 Vented Loop 3/4"
	1100W	Gear Box Housing Assembly		TD90323	Vented Loop 1 1/2"
	1102	Worm Pall Popring		TD90314W	Y Valve
	1104	Ball Bearing			
	1105	Snap Ring	*Specify V	oltage	
	1106AS	Rubber Connection w/Sleeve			



ManaGerm Dimensional Drawing



inches [mm]

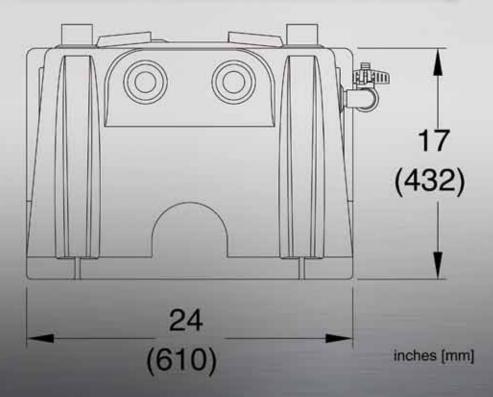




ManaGerm Parts List

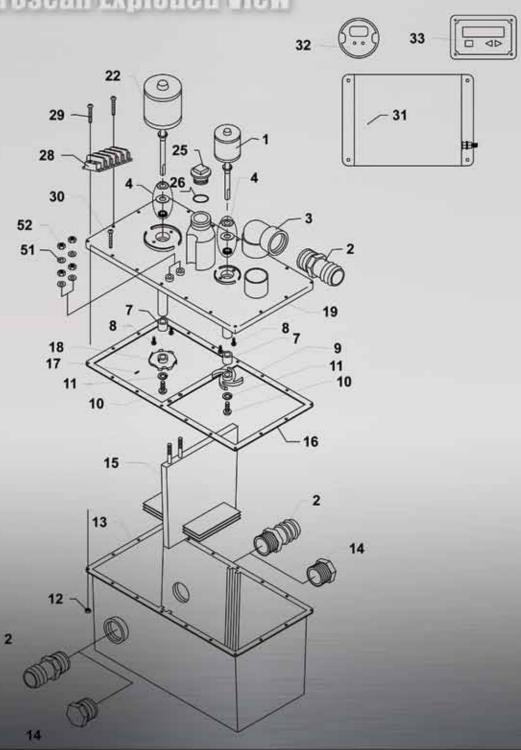
PART #	DESCRIPTION
640101	Primary Treatment Tank Assembly
640102	Manway Lid, 16" 640103Ring/C Gasket,16"
640104	Manway Lid, 8" 640105Ring/C Gasket, 8"
640111	Filter Brush (3) - [Not Shown]
F171	Screw, #8-32 x 3/4" Plastite, 18-8 Black
640116	Dispenser
PLCF1-5	1½" Flex Coupling
PLCAP3-0W	Dispenser Cap, w/"O" Ring
640201	Secondary Tank Assembly
1PKO22	K.O Kills Odor, 22 oz.
640121	Startup Enzymes, 12-B Count Sewage Enzyme, 3 oz.
6401120	Air Pump, 120 VAC
640143	Air Hose, Clear PVC, 5/8" I.D. x 3/4"O.D.
640205	Bio-Sanitizer Tablets (Not Shown)
640130	Air Pump Filter
640135	Air Pump Repair Kit

ManaGerm Dimensional Drawing





Hectroscan Exploded View







Electroscan Parts List

ITEM#	PART #	DESCRIPTION	ITEM#	PART #	DESCRIPTION
1	32-102AW	Mixer Motor 2 1/2" Dia. 12 VDC		32-7000	12 V DC Treatment Unit - No Control Unit,
1	33-102AW	Mixer Motor 2 1/2" Dia. 24 VDC			System Status Panel or LCD Display
1	34-102AW	Mixer Motor 2 1/2" Dia. 32 VDC		33-7000	24 V DC Treatment Unit - No Control Unit,
2	31-121	Hose Fitting (2)			System Status Panel or LCD Display
3	31-120	Discharge Elbow 90°		34-7000	32 V DC Treatment Unit - No Control Unit,
7	31-103	Motor Shaft Bushing (2)			System Status Panel or LCD Display
8	31-106	10-32x7/8"RHMS,S/S (4)	CONTRO	N DARTE	
9	31-109	Mixer Impeller	CONTRO	31-618	Cable for LCD & System Status Danel (Not Shown)
10	31-110-1	Impeller Bolt, 12-24x5/8", S/S (2)	33	31-018	Cable for LCD & System Status Panel (Not Shown) LCD Display
11	31-110-2	Impeller Lock Washer, #12, S/S (2)	33 32	31-702	System Status Panel
12	31-114	Cover Hold Down Nut, 10-32 (18)	32 31	31-705	Control Unit 12V
13	31-115	Treatment Tank	31	33-700	Control Unit 12V
14	31-122	Intake Plug	31	34-700	Control Unit 32V
15	32-5000	Electrode Pack 12 VDC	31	WAES01T	Wire Harness (Not Shown)
15	33-5000	Electrode Pack 24 VDC		31-111	Cable Clamp 1/2 x 1/2
15	34-5000	Electrode Pack 32 VDC		31-717	Insulating Bushing (4)
16	31-112	Cover Gasket		ETP1	Terminal Protector Red
17	31-108	Macerator Set Screw, 8-32x3/16", S/S		F110	Screw 6 x 1/2 Phil Pad HD (4) to mount Display
18	31-107	Macerator Impeller			and Start/Stop button
19	31-101W	Treatment Cover			and start, stop battori
22	32-101AW	Macerator Motor 3" Dia. 12 VDC	4	FSTRK Repai	ir KIT includes following parts:
22	33-101AW	Macerator Motor 3" Dia. 24 VDC		31-102	Motor Shaft Seal (2)
22	34-101AW	Macerator Motor 3" Dia. 32 VDC		31-102-1	Macerator Seal Washer
25	31-104CW	Crossover Plug with O-Ring(26)		31-102-2	Macerator Retaining Ring
26	31-105	O-Ring		31-102-3	Mixer Seal Washer
28	ETB2	Terminal Block		31-102-4	Mixer Retaining Ring
29	31-113-2	Terminal Block Bolt (2)	7	31-103	Motor Shaft Bushing (2)
30	31-134	Cover Hold Down Screw 10-32 x 1 Hex(16)	26	31-105	O-Ring
51	M31	Electrode #14 Brass Flat Washer (4)	8	31-106	10-32x7/8"RHMS,S/S (4)
52	M30	Electrode Nut 1/4-20 Brass (4)	16	31-112	Cover Gasket
CALTESS	CVCTEM ()	. ()	29	31-113-2	Terminal Block Bolt (4)
SALI FEEL	O SYSTEM (No	t Shown) alt Tank Unit Complete Two Gal. (Not Shown)	12	31-114	Cover Hold Down Nut, 10-32 (4)

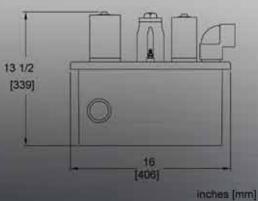
31-3001 Salt Tank Unit Complete, Two Gal. (Not Shown)

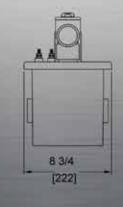
31-3002 Four Gal. Salt Feed Tank (Not Shown)

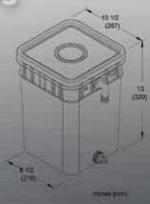
32-3003 Four Gal. Salt Feed Tank w/12 Volt Pump (Not Shown)

33-3003 Four Gal. Salt Feed Tank w/24 Volt Pump (Not Shown)

Electroscan Dimensional Drawing

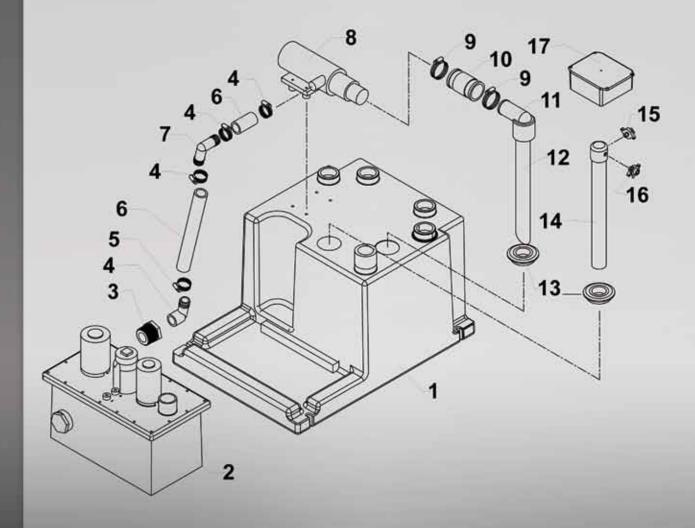








Hold of Treat Exploded View



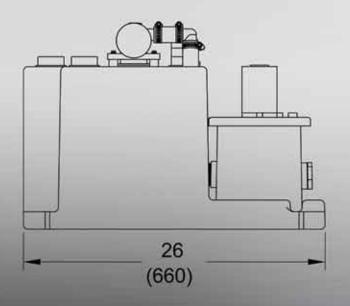


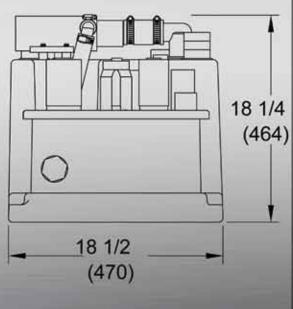


Hold of Treat Parts List

ITEM#	PART #	DESCRIPTION	ITEM#	PART#	DESCRIPTION
1	21T15	Holding Tank, 15 Gallons	15	21P15SH	Sensor High Level
2	EST *	Electro Scan, xx voltage	16	21P15SL	Sensor Low Level
3	PLB1-54P	1 1/2" X 1"bushing, MIPT X FIPT	17	ETB4	Terminal Block (Not Shown)
4	1242	# 14 Hose Clamps for 1" Hose	17	21PCOVER1	Cover for Sensor
4	PLEA91-0P	1" Elbow, Combo, INSERT X MIPT		214*A	Macerator Pump Relay
6	1326	1" Hose			(Not Shown)
8	21P*P	Macerator Pump		EFH01	In Line Fuse Holder
10	PLCF1-2EP	Coupling Flex 1 1/4" EPDM		EF5	5 amp Fuse
12	21PDIP1	Dip Tube Assembly		EF30FA	30 AMP, ATC, Fuse
13	640107	1 1/2" Seal			
14	21P15S	Sensor Tube Assembly	*Specify	Voltage	

Hold n' Treat Dimensional Drawing





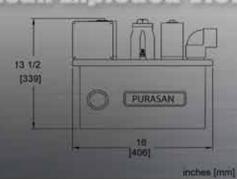
inches [mm]

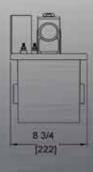


Purasan Paris List

ITEM#	PART #	DESCRIPTION	ITEM#	PART#	DESCRIPTION	
1	32-102AW	Mixer Motor 2 1/2" Dia. 12 V DC		34-218	Fuse: F1/F2, MDL 5 (32 V DC, 2 Req'd.)	
1	33-102AW	Mixer Motor 2 1/2" Dia. 24 V DC	43	41-301	Control Box w/Cover and Screws	
1	34-102AW	Mixer Motor 2 1/2" Dia. 32 V DC	45	F41-312	Standoff (4)	
2	31-121	Hose Fitting (2)	47	CH46VT	Circuit Board Mounting Screw (4)	
3	31-120	Discharge Elbow 90°	49	42-303	Circuit Board, 12 V DC	
6	31-134	Cover Hold down Bolt, 10-32 x 1", S/S (18)		43-303	Circuit Board, 24 V DC	
7	31-103	Motor Shaft Bushing (2)		44-303	Circuit Board, 32 V DC	
8	31-106	Motor Hold down Bolt, 10-32x7/8", S/S (4)		42-300	Electronic Control Complete*, 12 V DC	
9	31-109	Mixer Impeller		43-300	Electronic Control*, 24 V DC	
10	31-110-1	Impeller Bolt, 12-24 x 5/8", S/S (2)		44-300	Electronic Control*, 32 V DC *Incl. #43, 45, 47, 49	
11	31-110-2	Impeller Lock Washer, #12, S/S (2)	50	41-110	Vent Kit for Tablet Dispenser (Incl. #53, 23, & 55)	
12	31-114	Cover Hold down Nut, 10-32 (18)	51	M31	#14 Brass Flat Washer (4)	
13	31-115	Treatment Tank	52	M30	1/4"-20 Brass Nut (4)	
14	31-122	Intake Plug		41-100	Tablet Dispenser Complete (less cartridge)	
15	41-102	Tank Divider		41-200	T-Fitting (Incl.34)	
16	31-112	Cover Gasket		42-1000	Treatment Unit Complete 12 V DC	
17	31-108	Macerator Set Screw		43-1000	Treatment Unit Complete 24 V DC	
18	31-107	Macerator Impeller		44-1000	Treatment Unit Complete 32 V DC	
19	31-101W	Treatment Cover		CDS*	Continuous Duty Solenoid	
22	33-101AW	Macerator Motor 12 V DC		PSTDC03	Purasan Dual Control	
22	34-101AW	Macerator Motor 24, 32 V DC	53	41-111	Check Valve	
23	31-305	1/4" I.D. Tubing	55	41-106	T Fitting	
24	41-115	Union Tee 1/4" Barbed	56	31-325	Adapter	
25	31-104CW	Crossover Plug with O-Ring (26)	57	31-319	3/8" x 1 3/4"Tubing	
26	31-105	O-Ring	62	PSTRK	Purasan Repair Kit includes following:	
28	41-130	Dispenser Body (PVC)		31-102	Motor Shaft Seal (2)	
29	41-135	Cartridge (refill) PURASAN Tablets		31-102-1	Macerator Seal Washer	
		Note: Cartridge must be shipped in a		31-102-2	Macerator Retaining Ring	
		separate container, call 856-825-4900.		31-102-3	Mixer Seal Washer	
31	RWS5	O Ring		31-102-4	Mixer Retaining Ring	
32	41-131	Dispenser Cap		31-103	Motor Shaft Bushing (2)	
34	31-307E	O Ring		31-105	O-Ring	
39	41-350	Switch Panel Complete		31-106	10-32x7/8"RHMS,S/S (4)	
40	41-355	Control Cable		31-112	Cover Gasket	
41	31-304C	Flow Metering Clamp	Other Da	Other Parts (Not Shown)		
42	32-218	Fuse: F1, MDL 6 1/4 (12 V DC, 1 Req'd.)	Pressuriz	•	Part # 4*-254W	
	42-220	Fuse: F2, MDL 12 (12 V DC, 1 Req'd.)	Pump Kit		Part # 41-253W	
	32-218	Fuse: F1/F2, MDL 6 1/4 (24 V DC, 2 Reg'd)	rump Kii	•	1 αΙ (π - ΤΙ ΔΟ Ο V V	

Purasan Exploded View

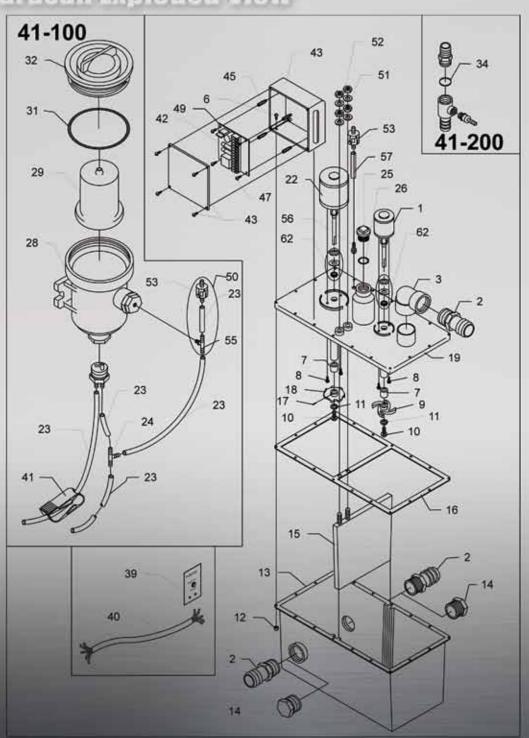








Purasan Exploded View





CONSUMER FEEDBACK SOLIDIFIES MARINE TOILET AS A TOP CHOICE

An award-winning marine toilet, the Marine Elegance® from Raritan is offered in an array of sizes and shapes, flush water alternatives and control options, ranging from a simple pushbutton switch to a sophisticated programmable electronic SmartSwitch. It can include a patented, switchable SeaFresh™ water configuration, a tall or short bowl and even a slanted or straight back. Although the Marine Elegance pushbutton model was selected as a Best Choice by Practical Sailor in recent tests, Raritan's most important recommendations come directly from its customers no matter which model or options they choose.

Cameron Hancock of Ontario, Canada says, "A nicer toilet, the Elegance is a full one-piece unit that looks and feels like home. It's less expensive and draws lower power, we used an ammeter to test it."

Offering a sleek, vitreous china bowl and full-size toilet seat, the Marine Elegance delivers a streamlined presentation and is easy to clean. Featuring Vortex-Vac® Flush technology, it provides quiet, efficient flushing action and performs at a noise level of less than 63 decibels, about the same as conversational speech.

Making installations in tight spaces possible, the incredibly compact head has a simplified mounting system.

Bob Benton of Palm Coast, Florida purchased a Marine Elegance head and installed it on his 1987 Carver Voyager. "Installation was so easy even I could do it," said Benton. "The instructions were clear and concise and everything worked and fit exactly as it should. The enclosed templates and mounting brackets made drilling holes and mounting the head very easy."

"My boat is fairly small and therefore my fresh water tank is quite small, making water conservation very important to me," continued Benton. "The Elegance uses so little water to flush, it's almost negligible, thanks to the programmed Smart Switch control."

The powerful head can pump an amazing 10' vertically and 100' horizontally. A built-in shredder with stainless steel blades breaks waste up into small particles to reduce clogs.

"We converted from the Vacuum-based system to the freshwater 4-button controlled model," said Bill Lentz, who owns Wireless One, a 1993 40' Mainship sedan bridge. "It has been over two seasons and we've never had the head clog or backup. We actually believe the unit could chew up and spit out a golf ball in pieces."

Raritan's Marine Elegance SeaFresh configuration enables users to flush with seawater to conserve onboard water, rinse the bowl with fresh before leaving the boat for a few days or when traveling in areas where outside water may be contaminated.

Contact Raritan 530 Orange Street Millville, NJ 08332 856-825-4900 Fax: 856-825-4409

info@raritaneng.com www.raritaneng.com



INNOVATIVE Y-VALVE CONTROLS DISCHARGE BETTER

Protecting the environment includes following mandated waste discharge regulations. To better divert effluent to a holding tank for later discharge, the most dependable name on the water, Raritan, now offers the Tru-Design™ Electronic Aquavalve™. The most versatile diverter valve on the market, Aquavalve can be integrated into a vessel's electronic system to give owners full, electronic control from one location.

An excellent choice for modern boats, it's ideal for use in applications where remote push-button diversion and control of discharge flow is needed. Owners can now operate the diverting valve from a control panel with the push of a button. The control panel also has a Holding Tank Lock feature, which when paired with responsible holding tank use helps prevent accidental discharge.

LEDs on the control panel clearly denote whether the valve is in the Holding Tank or Overboard position and show which valve port is closed. If the valve is jammed, two LEDs flash. Owners can easily disassemble the unit, even while out on the water, to remove clogs or other foreign objects.

The lightweight Tru-Design Aquavalve is molded from a glass-reinforced nylon composite, resulting in dramatic strength, stiffness, toughness and dimensional stability. Its stainless steel fasteners will not deteriorate in salt-laden air. Both the Aquavalve and control panel are IP55-rated, so they're dust and spray proof.

The Aquavalve is pressure-tested to ensure quality and safety in terms of sealing and operation and its silicon seal offers good wear resistance. To keep the seal moving and lubricated, AquaValve features auto-rotate which enables the valve to automatically rotate to the unused port and back upon receiving vessel power. With a composite spanner included, owners can avoid using pipe wrenches that gouge the fitting, facilitating access in tight places.

To suit existing installations, Aquavalve is offered in 12 or 24V models. With a range of straight, 90° and 120° connections and two seal options, plumbing in confined spaces is made easy. It can be wired into almost any control system for seamless integration as an OEM product.

The Electronic Aquavalve comes with a control panel, spanner and comprehensive installation and operation instructions. Fittings are purchased

separately to accommodate the large variety of plumbing configurations found in marine sanitation

applications.

Contact Raritan 530 Orange Street Millville, NJ 08332 856-825-4900 Fax: 856-825-4409 info@raritaneng.com www.raritaneng.com





NEW RETRACTABLE HANDLE CREATES POWERFUL PUMPING

The most dependable name on the water, Raritan, offers a new feature on its PHII and PHC manual toilets setting it apart from the competition. The new retractable handle now enables owners to install the toilet in confined areas more easily.

Much simpler and cleaner than knob pumping, lever handle pumping also results in more powerful flushing action.

Constructed from Celcon-engineered plastic, the retractable handle is tough and will not break. Its low friction makes for easier pumping.

The PHII and PHC offer long-term reliability with ¼ turn dry pump valves and O-ring seals. An air vent reduces back pressure for trouble-free pumping in the "dry" position. Utilizing precision ground rubber balls for more reliable performance, the raw water inlet and outlet valves can lift incoming flush water 4′.

With a 66% bigger piston than competitors, users can clear the bowl quicker. The double-action piston pump simultaneously draws new flush water as it discharges the wastewater.

Both toilets offer a simple design for economical, trouble-free and quiet operation. Easy to rebuild, they're designed for years of service. Standard and household-size bowls are available for both models.

Contact Raritan 530 Orange Street Millville, NJ 08332 856-825-4900 Fax: 856-825-4409 info@raritaneng.com www.raritaneng.com





RARITAN NOW OFFERS THE SANI-FLEX HOSE

Boat owners looking for a one-stop-shop for all their sanitation needs can set their sights on Raritan. The company now offers the highest quality marine sanitation hose, SANI/FLEX.

Constructed from Butyl rubber, it has the lowest odor permeation level, not found in other rubber or PVC material hoses. Extremely flexible for easy installation, it supplies a low-bend radius up to one time its diameter.

Designed as a sewage pipe for marine toilets, its main advantage is to avoid the spreading of odors from the head's discharge. The SANI/FLEX hose is white, odor-free and constructed from anti-bacterial, vanilla-scented rubber that's abrasion, ozone and seawater resistant. Smooth covered and without any ridges, this hose easily slides over fittings.

It's reinforced with a double-steel wire helix and high-strength synthetic textile yarn. SANI/FLEX works with temperatures between -40°F to 248°F. It comes with a five-year warranty.

Raritan produces superior marine toilets, waste treatment systems, water heaters and icemakers. The company is headquartered in Millville, New Jersey, USA, with an office in Ft. Lauderdale, Florida.

Contact Raritan 530 Orange Street Millville, NJ 08332 856-825-4900 Fax: 856-825-4409 info@raritaneng.com www.raritaneng.com



